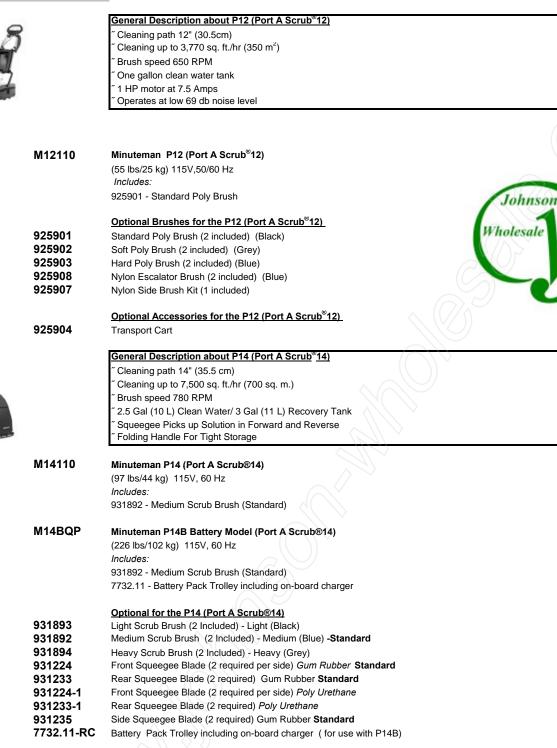
# Johnson Wholesale 1 (828) 283 1999



	General Description about E17 Automatic Scrubber
0	<sup>‴</sup> Cleaning Path 17" (43 cm)
	<sup>~</sup> Brush Speed 180 RPM
	<sup>~</sup> Solution Tank 12 Gallon (45 L) Recovery Tank 13 Gallon (49 L)
	<sup>~</sup> Brush Motor 3/4 HP (560W)
	" Coverage Actual Performance: 23,188 sq.ft./hr (2,154 sq. m./hr)
En 2	" Vac Motor .60 HP (450W)
AND TO THE REAL OF	<sup>7</sup> Equipped with on-board charger
	<sup>7</sup> Dimensions (LxWxH) 44.4 x 18.8 x 42.3in (112.8 x 47.8 x 170.4 cm)
	"Weight with batteries: TD - 365 lbs lbs (166 kg) BD - 306 lbs (139 kg)
	Brush Drive Models
E17BD	Minuteman E17 Brush Driven Automatic Scrubber
	Equipped with on-board charger 115V, 50/60Hz
	Includes:
	172517-2 - 17" Pad Driver
E17BDQP	Minuteman E17 Brush Driven Automatic Scrubber - Quick Pack - Crown Batteries
	Equipped with on-board charger 115V, 50/60Hz
	Includes:
	172517-2 - 17" Pad Driver
	956712 - 115 AH, 12V Battery, Crown (2 required)
E17BDQPT	Minuteman E17 Brush Driven Automatic Scrubber - Quick Pack - Trojan Batteries
	Equipped with on-board charger 115V, 50/60Hz
	Includes:
	172517-2 - 17" Pad Driver
	956754 - 115 AH, 12V Battery, Trojan (2 required)
E17BDQPG	Minuteman E17 Brush Driven Automatic Scrubber - Quick Pack - AGM Batteries
	Equipped with on-board charger 115V, 50/60Hz
	Includes:
	172517-2 - 17" Pad Driver
	956100 - 100 AH, 12V, AGM Battery (2 required)

E17TD	Traction Drive Models Minuteman E17 Traction Driven Automatic Scrubber Equipped with on-board charger 115V, 50/60Hz Includes: 172517-2 - 17" Pad Driver
E17TDQP	Minuteman E17 Traction Driven Automatic Scrubber - Quick Pack - Crown Batteries Equipped with on-board charger 115V, 50/60Hz <i>Includes:</i> 172517-2 - 17" Pad Driver 956140 - 140 AH, 12V Battery, Crown (2 required)
E17TDQPT	Minuteman E17 Traction Driven Automatic Scrubber - Quick Pack - Trojan Batteries Equipped with on-board charger 115V, 50/60Hz <i>Includes:</i> 172517-2 - 17" Pad Driver 956753 -130 AH, 12V, Battery , Trojan (2 required)
E17TDQPG	Minuteman E17 Traction Driven Automatic Scrubber - Quick Pack - Maintenance Free Batteries Equipped with on-board charger 115V, 50/60Hz <i>Includes:</i> 172517-2 - 17" Pad Driver 956100 - 100 AH, 12V, AGM Battery (2 required)
172517-2 K-E1720HM 956140 956712 956753 956754 956100 172288 172289 172258 172259 172218 17229 7943-01 7943-02 7943-03 7943-04 7943-05 7943-06 172117-2 172117-1 172117-3 172117-4 172117-6 K-E1720AW	Options for E17 Automatic Scrubber         17' Pad Driver         E17/20 Hour Meter Kit         140 AH, 12V, Battery, Crown (2 required) for Brush Driven Models Only         130 AH, 12V, Battery, Trojan (2 required) for Traction Drive Model         115 AH, 12V, Battery, Trojan (2 required) Brush Drive Model         100 AH, 12V, ABBtery, Trojan (2 required) Brush Drive Model         100 AH, 12V, AGB Battery (2 required)         30' Linatex Squeegee Blade - Front         30' Dilyurethane Blade - Rear         30' Polyurethane Blade - Rear - Brush Drive Model         30' Polyurethane Blade - Rear - Brush Drive Model         30' Polyurethane Squeegee - Front - Traction Drive model         30' Polyurethane Squeegee - Front - Traction Drive model         70' Aqua Stop Brush - LIGHT-MEDIUM PPS, WHITE         17' Aqua Stop Brush - LIGHT-MEDIUM NY Sol BLACK         17' Aqua Stop Brush - MEDIUM-NEAVY PP.8 WHITE         17' Aqua Stop Brush - MEDIUM-NEAVY PP.8 WHITE         17' Aqua Stop Brush - HEAVY NYLON 180GR, GRAY         17' Aqua Stop Brush - HEAVY NYLON 180GR, GRAY         17' Aqua Stop Brush - HEAVY NYLON 180GR, GRAY         17' Nylon Brush - Requires Tri-Lobe hub style, GREEN         17' Nylon Grit Brush 'Requires Tri-Lobe hub style, GREEN         17' Strate-Grit Brush 'WHILE SUPPLIES LAST' Requires Tri-Lobe hub style, BLUE         17' Strate-Grit Brush 'Requires Tri-Lobe

## Automatic Scrubbers Cord Electric Model - Brush Drive Only



General Description about E17115 and E20115 Automatic Scrubber Cleaning Path 17" (43 cm) and 20" (50 cm) Electric Scrubber Brush Speed: 180 RPM Solution Tank: 12 Gallon (45 L) Recovery Tank: 13 Gallon (49 L) Brush Motor .75 HP (560 W) Coverage Actual Performance: E17: 23,188 sq.ft./hr. E20:27,280 sq.ft./hr. Vac Motor .60 HP (450 W)

E17115BD

#### Minuteman E17 Brush Driven Automatic Scrubber

*Includes:* 172517-2 - 17" Pad Driver 50ft cord

Brushes & Accessories can be found on previous page. Same as all E17BD models

## E20115BD Minuteman E20 Disc Brush Driven Automatic Scrubber

Includes: 172520-2 - 20" Pad Driver 50ft cord

Brushes & Accessories can be found on next page. Same as all E20BD models

	General Description about E20 Automatic Scrubber	
	<sup>"</sup> Brush Speed 180 RPM <sup>"</sup> Solution Tank 12 Gallon (45 L) Recovery Tank 13 Gallon (49 L)	
	" Brush Motor 3/4 HP (560W)	
2 4	<sup>"</sup> Coverage Actual Performance:27,280 sq.ft./hr (2,534 sq. m./hr) <sup>"</sup> Vac Motor .60 HP (450W)	
6	" Equipped with on-board charger	
No.	<sup>"</sup> Dimensions (LxWxH) 47.4 x 21.3 x 42.3in (120.4 x 54.1 x 107 cm)	
	<ul> <li>Disc model weight with batteries: TD - 372 lbs (169 kg) BD - 313 lbs (14</li> <li>Cylindrical model weight with batteries: 380 lbs (172 kg)</li> </ul>	.2 kg)
E20BD	<u>Disc Brush Drive Models</u> Minuteman E20 Disc Brush Driven Automatic Scrubber	
LIGDD	Equipped with on-board charger 115V, 50/60Hz	
	Includes:	
	172520-2 - 20" Pad Driver	
E20BDQP	Minuteman E20 Disc Brush Driven Automatic Scrubber - Quick Pack - Equipped with on-board charger 115V, 50/60Hz	Crown Batteries
	Includes: 172520-2 - 20" Pad Driver	
	956712 - 115 AH, 12V Battery, Crown (2 required)	
E20BDQPT	Minuteman E20 Disc Brush Driven Automatic Scrubber - Quick Pack -	Troian Batteries
	Equipped with on-board charger 115V, 50/60Hz	
	172520-2 - 20" Pad Driver 956754 - 115 AH, 12V Battery, Trojan (2 required)	
E20BDQPG	Minuteman E20 Disc Brush Driven Automatic Scrubber - Quick Pack - Equipped with on-board charger 115V, 50/60Hz Includes: 172520-2 - 20" Pad Driver	AGM Batteries
	956100 - 100 AH, 12V, AGM Battery (2 required)	

Traction Drive Models E20DTD Minuteman E20 DiscTraction Driven Automatic Scrubber Equipped with on-board charger 115V, 50/60Hz Includes: 172520-2 - 20" Pad Driver E20DTDQP Minuteman E20 Disc Traction Driven Automatic Scrubber - Quick Pack - Crown Batteries Equipped with on-board charger 115V, 50/60Hz Includes: 172520-2 - 20" Pad Driver 956140 - 140 AH, 12V Battery, Crown (2 required) E20DTDQPT Minuteman E20 Disc Traction Driven Automatic Scrubber - Quick Pack-Trojan Batteries Equipped with on-board charger 115V, 50/60Hz Includes: 172520-2 - 20" Pad Driver 956753 - 130 AH, 12V, Battery , Trojan (2 required) E20DTDQPG Minuteman E20 Disc Traction Driven Automatic Scrubber - Quick Pack - AGM Batteries Equipped with on-board charger 115V, 50/60Hz Includes: 172520-2 - 20" Pad Driver 956100 - 100 AH, 12V, AGM Battery (2 required) Cylindrical Models can be found on next page Options for E20 DISC Model Automatic Scrubber 172520-2 20" Pad Driver 956712 115 AH, 12V, Battery, Crown (2 required) Brush Drive Models Only 956140 140 AH, 12V, Battery, Crown (2 required) 956753 130 AH, 12V, Battery , Trojan (2 required) for Traction Drive Model Only 956754 115 AH, 12V Battery, Trojan (2 required) for Brush Drive Model Only 956100 100 AH, 12V, AGM Battery (2 required) 956135 135 AH, 12V, AGM Battery (2 required) K-E1720HM E20 Hour Meter Kit 172272 Polyurethane Squeegee Replacement Blade (Front) Brush Drive Models 172273 Polyurethane Squeegee Replacement Blade (Rear) Brush Drive Models 172162 Polyurethane Squeegee Replacement Blade (Front) Traction Drive Models 172163 Polyurethane Squeegee Replacement Blade (Rear) Traction Drive Models 172282 34" Linatex Squeegee Blade - Front 172283 34" Linatex Squeegee Blade - Rear 7951-01 20" Disc Auqa Stop Brush - LIGHT-MED PP.5 WHITE 7951-02 20" Disc Aqua stop Brush - LIGHT-MEDIUM, K901 BLACK 7951-03 20" Disc Agua Stop Brush - MEDIUM NYLON 600GR, GREY 7951-04 20" Disc Aqua Stop Brush - MEDIUM-HEAVY PP.8 WHITE 7951-05 20" Disc Aqua Stop Brush - HEAVY NYLON 180GR, GREY

- 7951-06 20" Disc Aqua Stop Brush HEAVY-2 NYL 120GR, GREEN
- 172520-1 20" Disc Nylon Brush, BLACK
- 172520-3 20" Disc Nylo-Grit Brush, GREEN
- 172520-6 20" Disc Scrub-Grit Brush, RED
- K-E1720BEACON Flashing Beacon

K-E1720AW Scrub and Vac Wand Kit (Off-Aisle Wand with Solution Pump)



## Cylindrical Traction Drive Models

E20CQP	Minuteman E20 Cylindrical Traction Driven Automatic Scrubber - Quick Pack - Crown Batteries
	Equipped with on-board charger 115V, 50/60Hz
	Includes:
	172320-1 - 20" Cylindrical Nylon Brush (set of 2)
	956140 - 140 AH, 12V, Battery, Crown (2 required)
E20CQPT	Minuteman E20 Cylindrical Traction Driven Automatic Scrubber - Quick Pack - Trojan Batteries
	Equipped with on-board charger 115V, 50/60Hz
	Includes:
	172320-1 - 20" Cylindrical Nylon Brush (set of 2)
	956753-130 AH, 12V, Battery, Trojan (2 required)
E20CQPG	Minuteman E20 Cylindrical Traction Driven Automatic Scrubber - Quick Pack - AGM Batteries
	Equipped with on-board charger 115V, 50/60Hz
	Includes:
	172320-1 - 20" Cylindrical Nylon Brush (set of 2)
	956100 - 100 AH, 12V, AGM Battery (2 required)
	Options for E20 Cylindrical Model Automatic Scrubber
956140	140 AH, 12V, Battery, Crown (2 required)
956753	130 AH, 12V, Battery, Trojan (2 required)
956100	100 AH, 12V, AGM Battery (2 required)
956135	135 AH, 12V, AGM Battery (2 required)
K-E1720HM	E17/20 Hour Meter Kit
172162	Polyurethane Squeegee Replacement Blade (Front)
172163	Polyurethane Squeegee Replacement Blade (Rear)
172282	34" Linatex Squeegee Blade - Front
172283	34" Linatex Squeegee Blade - Rear
172320-1	20" Cylindrical Nylon Brush (set of 2) BLUE
172320-2	20" Cylindrical Polypropylene Brush (set of 2) Standard BLACK
172320-3	20" Cylindrical Grit Brush (set of 2) GRAY
K-E1720BEACO	N Flashing Beacon

172465 Scrub and Vac Wand Kit (Off-Aisle Wand with Solution Pump)



#### General Description about E20 SPORT Automatic Scrubber <sup>\*</sup> Cleaning Path 20" (51 cm)

Brush Speed 180 RPM - 400 RPM
Solution Tank 12 Gallon (45 L) Recovery Tank 13 Gallon (49 L)
Brush Motor 1 HP
Coverage Actual Performance:27,280 sq.ft./hr (2,534 sq. m./hr)
Vac Motor 3/4 HP (560W)
Equipped with on-board charger
Dimensions (LxWxH) 47.4 x 21.3 x 42.3in (120.4 x 54.1 x 107 cm)
Disc model weight with batteries: TD - 372 lbs (169 kg)

	Traction Drive Models
E20S	Minuteman E20SPORT Disc Traction Driven Automatic Scrubber Equipped with on-board charger 115V, 50/60Hz Includes:
	172520-2 - 20" Pad Driver
E20SQP	Minuteman E20SPORT Disc Traction Driven Automatic Scrubber - Quick Pack - Crown Batteries Equipped with on-board charger 115V, 50/60Hz Includes:
	172520-2 - 20" Pad Driver
	956140 - 140 AH, 12V Battery, Crown (2 required)
	172520-8 - Maroon Surface Prep Pads (2 required)
E20SQPT	Minuteman E20SPORT Disc Traction Driven Automatic Scrubber - Quick Pack - Trojan Batteries Equipped with on-board charger 115V, 50/60Hz <i>Includes:</i> 172520-2 - 20" Pad Driver 956753 - 130 AH, 12V, Battery , Trojan (2 required) 172520-8 - Maroon Surface Prep Pads (2 required)
E20SQPG	Minuteman E20 SPORT Disc Traction Driven Automatic Scrubber - Quick Pack - AGM Batteries Equipped with on-board charger 115V, 50/60Hz <i>Includes:</i> 172520-2 - 20" Pad Driver 956135 - 135 AH, 12V, AGM Battery (2 required)
	172520-8 - Maroon Surface Prep Pads (2 required)
	Options for E20 SPORT DISC Model Automatic Scrubber
172520-2	20" Pad Driver
956712	115 AH, 12V, Battery, Crown (2 required)
956140	140 AH, 12V, Battery, Crown (2 required)
956753	130 AH, 12V, Battery, Trojan (2 required)
956100	100 AH, 12V, AGM Battery (2 required)
956135	135 AH, 12V, AGM Battery (2 required)
K-E1720HM	E20 SPORT Hour Meter Kit
172162	Polyurethane Squeegee Replacement Blade (Front)
172163	Polyurethane Squeegee Replacement Blade (Rear)
172282 172283	34" Linatex Squeegee Blade - Front
7951-01	34" Linatex Squeegee Blade - Rear 20" Disc Auga Stop Brush - LIGHT-MED PP.5 WHITE
7951-02	20" Disc Aqua stop Brush - LIGHT-MEDIUM, K901 BLACK
7951-03	20" Disc Aqua Stop Brush - MEDIUM NYLON 600GR, GREY
7951-04	20" Disc Aqua Stop Brush - MEDIUM-HEAVY PP.8 WHITE
7951-05	20" Disc Aqua Stop Brush - HEAVY NYLON 180GR, GREY
7951-06	20" Disc Aqua Stop Brush - HEAVY-2 NYL 120GR, GREEN
172520-1	20" Disc Nylon Brush - BLACK
172520-3	20" Disc Nylo-Grit Brush -GREEN
172520-6	20" Disc Scrub-Grit Brush - RED
172520-8	Maroon Surface Prep Pad (2 required)
	Flashing Beacon
K-E1720AW	Scrub and Vac Wand Kit (Off-Aisle Wand with Solution Pump)

	Oceanity Description shout 100 llossifel Ocean Automotic Comultan
	General Description about H20 Hospital Series Automatic Scrubber
_	"Hospital Series Scrubber with anti-microbial recovery tank and silence mode for 66dB quiet operation
	Cleaning Path 20" (51 cm)
	Brush Speed 180 RPM     Schröse Tark 40 College (45 L) December (46 L)
and the second se	Solution Tank 12 Gallon (45 L) Recovery Tank 13 Gallon (49 L)
H	<sup>27</sup> Brush Motor 3/4 HP (560W)
	Coverage Actual Performance:27,280 sq.ft./hr (2,534 sq. m./hr)
and a start of the	<sup>~</sup> Vac Motor .60 HP (450 W)
	<sup>~</sup> Equipped with on-board charger
	<sup>~</sup> Dimensions (LxWxH) 47.4 x 21.3 x 42.3in (120.4 x 54.1 x 107 cm)
	" Weight with batteries: TD - 372 lbs (169 kg) BD - 313 lbs (142 kg)
H20BD	Brush Drive Models Minuteman H20 Hospital Series Brush Driven Automatic Scrubber
112000	
	Equipped with on-board charger 115V, 50/60Hz
	172520-2 - 20" Pad Driver
	Parabolic Squeegee with Polyurethane Blades (172272 and 172273)
H20BDQP	Minuteman H20 Hospital Series Brush Driven Automatic Scrubber - Quick Pack - Crown Batteries
	Equipped with on-board charger 115V, 50/60Hz
	Includes:
	172520-2 - 20" Pad Driver
	956712 - 115 AH, 12V, Battery, Crown (2 required)
	Parabolic Squeegee with Polyurethane Blades (172272 and 172273)
H20BDQPT	Minuteman H20 Hospital Series Brush Driven Automatic Scrubber - Quick Pack - Trojan Batteries
	Equipped with on-board charger 115V, 50/60Hz
	Includes:
	172520-2 - 20" Pad Driver
	956754 - 115 AH, 12V Battery, Trojan (2 required)
	Parabolic Squeegee with Polyurethane Blades (172272 and 172273)
H20BDQPG	Minuteman H20 Hospital Series Brush Driven Automatic Scrubber - Quick Pack -AGM Batteries
	Equipped with on-board charger 115V, 50/60Hz
	Includes:
	172520-2 - 20" Pad Driver
	956100 - 100 AH, 12V, AGM Battery (2 required)
	Parabolic Squeegee with Polyurethane Blades (172272 and 172273)

	Traction Drive Models
H20DTD	Minuteman H20 Hospital Series Traction Driven Automatic Scrubber
	Equipped with on-board charger 115V, 50/60Hz
	172520-2 - 20" Pad Driver
	Parabolic Squeegee with Polyurethane Blades (172162 and 172163)
H20DTDQP	Minuteman H20 Hospital Series Traction Driven Automatic Scrubber - Quick Pack - Crown Batteries
	Equipped with on-board charger 115V, 50/60Hz
	Includes:
	172520-2 - 20" Pad Driver
	956140 - 140 AH, 12V, Battery, Crown (2 required)
	Parabolic Squeegee with Polyurethane Blades (172162 and 172163)
HZUDIDQPI	Minuteman H20 Hospital Series Traction Driven Automatic Scrubber - Quick Pack - Trojan Batteries
	Equipped with on-board charger 115V, 50/60Hz
	172520-2 - 20" Pad Driver
	956753 - 130 AH, 12V, Battery , Trojan (2 required)
	Parabolic Squeegee with Polyurethane Blades (172162 and 172163)
H20DTDQPG	Minuteman H20 Hospital Series Traction Driven Automatic Scrubber - Quick Pack -AGM Batteries
	Equipped with on-board charger 115V, 50/60Hz
	Includes:
	172520-2 - 20" Pad Driver
	956100 - 100 AH, 12V, AGM Battery (2 required)
	Parabolic Squeegee with Polyurethane Blades (172162 and 172163)
	Options for H20 Automatic Scrubber
172520-2	20" Pad Driver
956712	115 AH, 12V, Battery, Crown (2 required) Brush Drive Model Only
956140	140 AH, 12V, Battery, Crown (2 required)
956753	130 AH, 12V, Battery, Trojan (2 required) for Traction Drive Model Only
956754	115 AH, 12V Battery, Trojan (2 required) for Brush Drive Model Only
956100 956135	100 AH, 12V, AGM Battery (2 required)
550135 K-E1720HM	135 AH, 12V, AGM Battery (2 required)
172282	E17/20 Hour Meter Kit 34" Linatex Squeegee Blade - Front
172283	34" Linatex Squeegee Blade - Profit
172272	Polyurethane Squeegee Replacement Blade (Front) Brush Drive Models
172273	Polyurethane Squeegee Replacement Blade (Rear) Brush Drive Models
172162	Polyurethane Squeegee Replacement Blade (Rear) Busin Drive Models
172163	Polyurethane Squeegee Replacement Blade (Rear) Traction Drive Models
7951-01	20" Disc Auga Stop Brush - LIGHT-MED PP.5 WHITE
7951-02	20" Disc Aqua stop Brush- LIGHT-MEDIUM, K901 BLACK
7951-02	20" Disc Aqua Stop Brush - MEDIUM NYLON 600GR, GREY
7951-04	20" Disc Aqua Stop Brush - MEDIUM-HEAVY PP.8 WHITE
7951-04	20" Disc Aqua Stop Brush - HEAVY NYLON 180GR, GREY
7951-06	20" Disc Aqua Stop Brush - HEAVY-2 NYL 120GR, GREEN
172520-1	20" Disc Aqua Stop Brush, BLACK
172520-3	20" Disc Nylo-Grit Brush, GREEN
172520-6	20" Disc Scrub-Grit Brush, RED
K-E1720AW	Scrub and Vac Wand Kit (Off-Aisle Wand with Solution Pump)

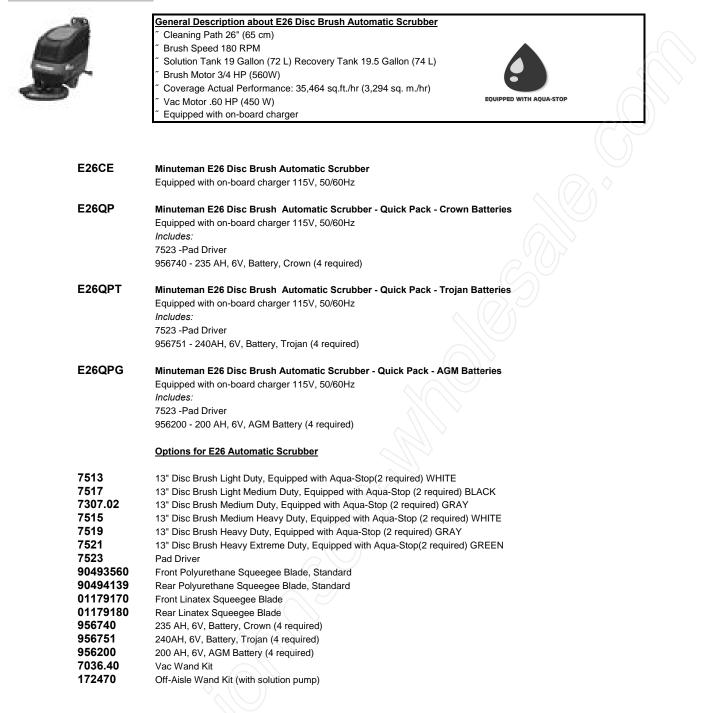
R-E1/ZUAW Scrub and Vac N

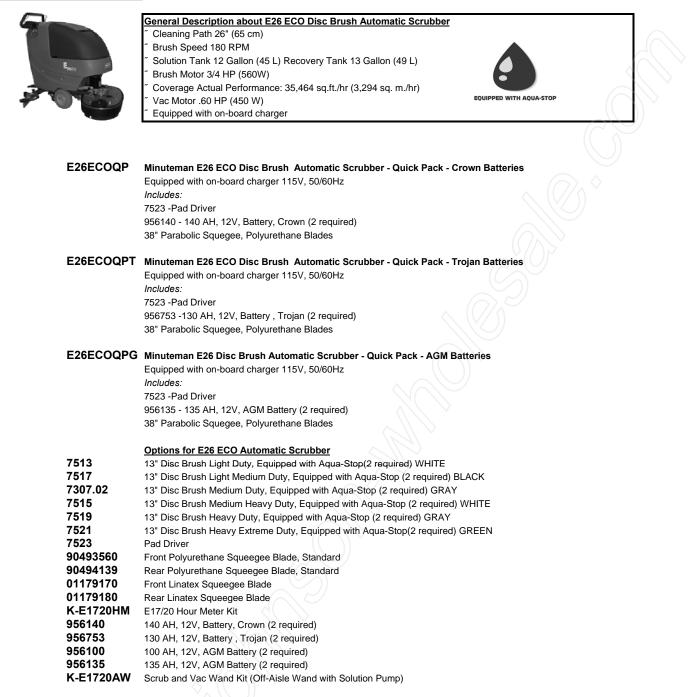
7036.40

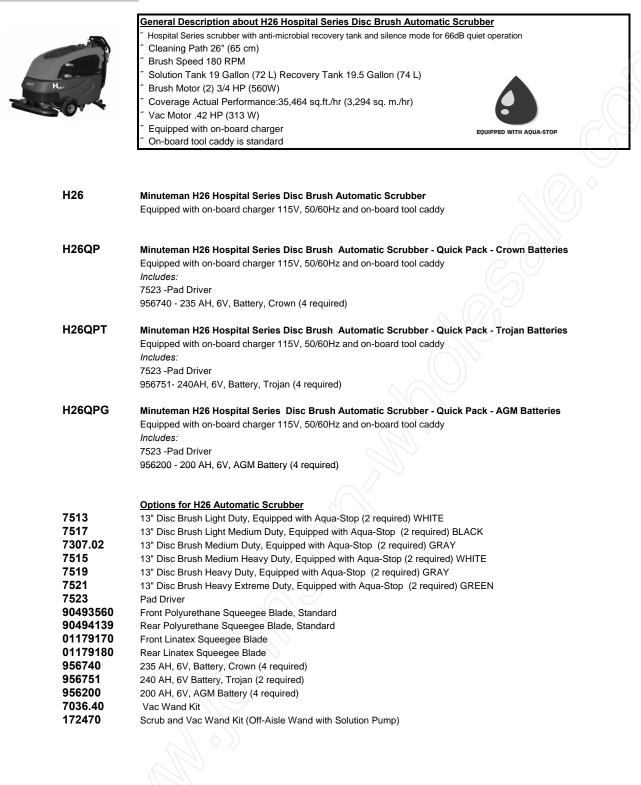
Vac Wand Kit

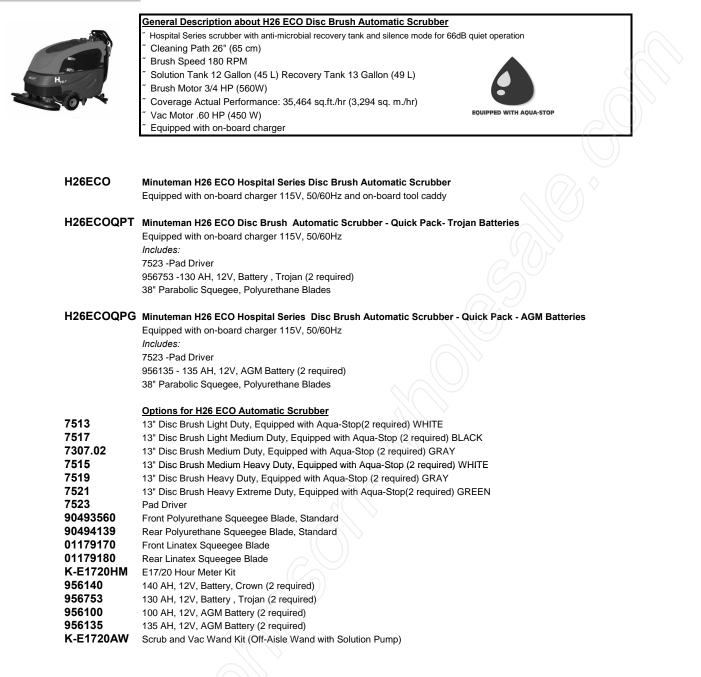
J

	General Description about E24 Cylindrical Automatic Scrubber
	<sup>~</sup> Cleaning Path 24" (60 cm)
11 12	" Brush Speed 850 RPM
	" Solution Tank 19 Gallon (72 L) Recovery Tank 19.5 Gallon (74 L)
	" Brush Motor 1 HP (746 W)
	" Coverage Actual Performance:32,736 sq.ft./hr (3,041 sq. m./hr)
	" Vac Motor .42 HP (313 W)
	" Equipped with on-board charger
E24	Minuteman E24 Cylindrical Automatic Scrubber
	Equipped with on-board charger 115V, 50/60Hz
E24QP	Minuteman E24 Cylindrical Automatic Scrubber - Quick Pack- Crown Batteries
	Equipped with on-board charger 115V, 50/60Hz
	Includes:
	7021 - Cylindrical Brush Set (2 included in set)
	956740 - 235 AH, 6V, Battery, Crown (4 required)
E24QP	T Minuteman E24 Cylindrical Automatic Scrubber - Quick Pack- Trojan Batteries
	Equipped with on-board charger 115V, 50/60Hz
	Includes:
	7021 - Cylindrical Brush Set (2 included in set)
	956751- 240 AH, 6V, Battery, Trojan (4 required)
E24QP	G Minuteman E24 Cylindrical Automatic Scrubber - Quick Pack - AGM Batteries
	Equipped with on-board charger 115V, 50/60Hz
	Includes:
	7021 - Cylindrical Brush Set (2 included in set)
	956200 - 200 AH, 6V, AGM Battery (4 required)
	Options for E24 Automatic Scrubber
7303	Non-Marking Tires (High Traction)
7021	24" Cylindrical Brush Set Light Duty (2 included in set) BLACK
7022	24" Cylindrical Brush Set Medium Duty (2 included in set) GREEN - GRAY
7023	24" Cylindrical Brush Set Heavy Duty (2 included in set) BLUE-GRAY
904935	60 Front Polyurethane Blade, Standard
904941	
011791	
011791	
956740	
956751	
956200	200 AH, 6V, AGM Battery (4 required)
7036.40	Vac Wand Kit



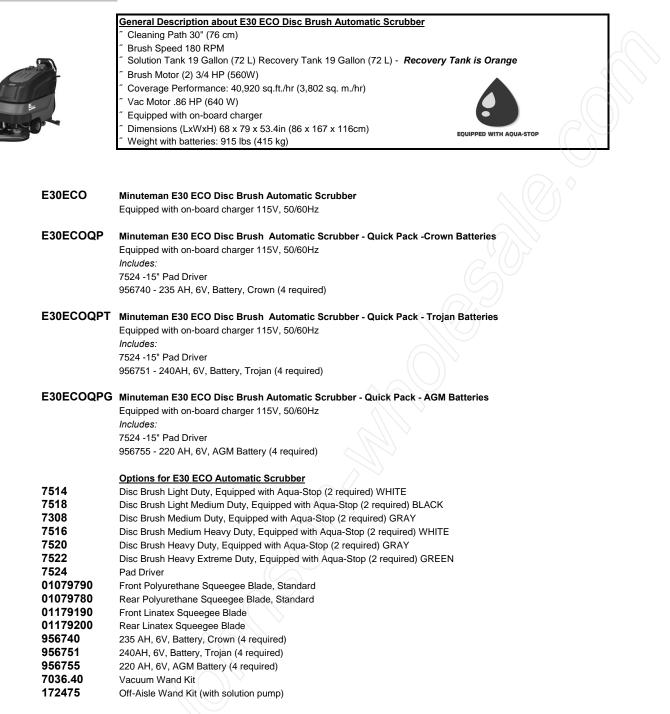






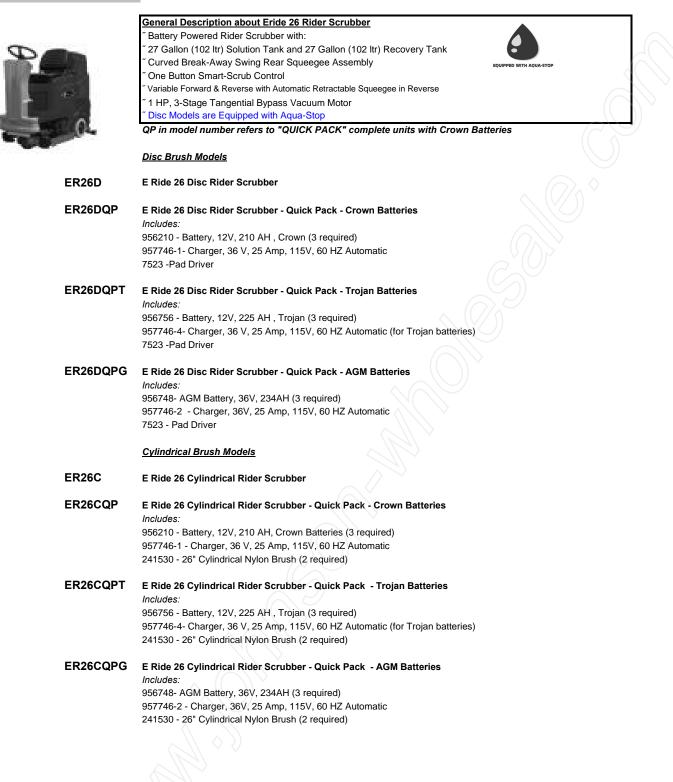
	General Description about PowerBoss Phoenix 2830 Cylindrical Automatic Scrubber	
_	"Cleaning Path 28" (71 cm)	$\bigcirc$
		())
	<sup>(7)</sup> Solution Tank 30 Gallon (114 L) Recovery Tank 30 Gallon (114 L) - <i>Recovery Tank is Orange</i>	$\wedge$
	<ul> <li>Brush Motor (2) 1 HP (746 W)</li> <li>Coverage Performance: 38,192 sq.ft./hr (3,548 sq. m./hr)</li> </ul>	$\langle \rangle$
	" Vac Motor .86 HP (640 W)	$\langle \rangle$
	" Equipped with on-board charger	
	" Dimensions (LxWxH) 68 x 79 x 53.4in (173 x 200 x 136 cm)	
	" Weight with batteries: 1058 lbs (480 kg)	
E2830	PowerBoss Phoenix 2830 Cylindrical Automatic Scrubber Equipped with on-board charger 115V, 50/60Hz	
E20200D	Deven Dess Dhaanin 2020 Culladrical Automatic Completes Oviale Deals, Oraum Dattains	
E2830QP	PowerBoss Phoenix 2830 Cylindrical Automatic Scrubber - Quick Pack - Crown Batteries Equipped with on-board charger 115V, 50/60Hz	
	Includes:	
	7096 - 28" Cylindrical Brush Set (2 included in set)	
	956747 - 275 AH, 6V, Battery, Crown (4 required)	
E2020ODT	Devery Dece Discourse 2020 Collingiated Automatic Completes Courses Deck Traine Defension	
E2830QPT	PowerBoss Phoenix 2830 Cylindrical Automatic Scrubber - Quick Pack-Trojan Batteries Equipped with on-board charger 115V, 50/60Hz	
	Includes:	
	7096 - 28" Cylindrical Brush Set (2 included in set)	
	956752 - 260 AH, 6V, Battery, Trojan (4 required)	
E20200DC	Development Development and the Antone of the Complete South Party of the ACM Defended	
E2830QPG	PowerBoss Phoenix 2830 Cylindrical Automatic Scrubber - Quick Pack - AGM Batteries Equipped with on-board charger 115V, 50/60Hz	
	Includes:	
	7096 - 28" Cylindrical Brush Set (2 included in set)	
	956749- 260 AH, 6V, AGM Battery (4 required)	
7303	Options for PowerBoss Phoenix 2830 Cylindrical Automatic Scrubber	
7096	Non-Marking Tires (High Traction) 28" Cylindrical Brush Set Light Duty (2 included in set) BLACK	
7099	28" Cylindrical Brush Set Medium Duty (2 included in set) GREEN - GRAY	
7094	28" Cylindrical Brush Set Heavy Duty (2 included in set) BLUE - GRAY	
01079790	Front Polyurethane Squeegee Blade, Standard	
01079780	Rear Polyurethane Blade, Standard	
01179190	Front Linatex Squeegee Blade	
01179200 956747	Rear Linatex Squeegee Blade 275 AH, 6V, Battery, Crown (4 required)	
956752	260 AH, 6V, Battery, Trojan (4 required)	
956749	260 AH, 6V, AGM Battery (4required)	
7036.40	Vac Wand Kit	

	<ul> <li>Cleaning Path 30" (76 cm)</li> <li>Brush Speed 180 RPM</li> <li>Solution Tank 30 Gallon (114 L) Recovery Tank 30 Gallon (114 L) - <i>Re</i></li> <li>Brush Motor (2) 3/4 HP (560W)</li> <li>Coverage Performance: 40,920 sg.ft./hr (3,802 sg. m./hr)</li> </ul>	ecovery Tank is Orange
	<ul> <li>Solution Tank 30 Gallon (114 L) Recovery Tank 30 Gallon (114 L) - Re</li> <li>Brush Motor (2) 3/4 HP (560W)</li> </ul>	ecovery Tank is Orange
	" Coverage Performance: 40,920 sq ft /br (3,802 sq, m /br)	
0		
	Vac Motor .86 HP (640 W) Equipped with on-board charger	
	<ul><li>Dimensions (LxWxH) 68 x 79 x 53.4in (86 x 167 x 116cm)</li></ul>	
-	" Weight with batteries: 915 lbs (415 kg)	EQUIPPED WITH AQUA-STOP
E3030	PowerBoss Phoenix 3030 Disc Automatic Scrubber Equipped with on-board charger 115V, 50/60Hz	
E3030QP	PowerBoss Phoenix 3030 Disc Automatic Scrubber - Quick Pack - C	Crown Batteries
	Equipped with on-board charger 115V, 50/60Hz Includes:	
	7524 -15" Pad Driver	
	956747 - 275 AH, 6V, Battery, Crown (4 required)	
		$(\Omega)^{\Sigma}$
E3030QPT	PowerBoss Phoenix 3030 Disc Automatic Scrubber - Quick Pack-Tre	ojan Batteries
	Equipped with on-board charger 115V, 50/60Hz Includes:	
	7524 -15" Pad Driver	
	956752 - 260 AH, 6V, Battery, Trojan (4 required)	
<b>E30300DC</b>		
E3030QPG	PowerBoss Phoenix 3030 Disc Automatic Scrubber - Quick Pack - A Equipped with on-board charger 115V, 50/60Hz	AGM Batteries
	Includes:	
	7524 -15" Pad Driver	
	956749 - 260 AH, 6V, AGM Battery (4 required)	
	Options for PowerBoss Phoenix 3030 Automatic Scrubber	
7514	Disc Brush Light Duty, Equipped with Aqua-Stop (2 required) WHITE	
7518	Disc Brush Light Medium Duty, Equipped with Aqua-Stop (2 required) BL	LACK
7308	Disc Brush Medium Duty, Equipped with Aqua-Stop (2 required) GRAY	
7516	Disc Brush Medium Heavy Duty, Equipped with Aqua-Stop (2 required)	WHITE
7520 7522	Disc Brush Heavy Duty, Equipped with Aqua-Stop (2 required) GRAY Disc Brush Heavy Extreme Duty, Equipped with Aqua-Stop (2 required) (	GREEN
7524	15" Pad Driver	OREEN
01079790	Front Polyurethane Squeegee Blade, Standard	
01079780	Rear Polyurethane Squeegee Blade, Standard	
01179190 01179200	Front Linatex Squeegee Blade Rear Linatex Squeegee Blade	
956747	275 AH, 6V, Battery, Crown (4 required)	
956752	260 AH, 6V, Battery, Trojan (4 required)	
956749	260 AH, 6V, AGM Battery (4 required)	
7036.40	Vacuum Wand Kit	
172470	Scrub and Vac Wand Kit (Off-Aisle Wand with Solution Pump)	









#### Cylindrical Scrub Brushes (2 required)

- 241530 26" Nylon Brush .022 Bristle Standard on 26" Quick Pack model. WHITE
- 241532 26" Polypropylene Brush .022 Bristle. BLACK
- 241537 26" Stratagrit Brush 46 Grit. DARK BLUE
- 241536 26" Nylogrit Brush 80 Grit. GREEN
- 241535 26" Powerscrub Brush 120 Grit. BROWN
- 26" Scrubgrit Brush 180 Grit. LIGHT GRAY

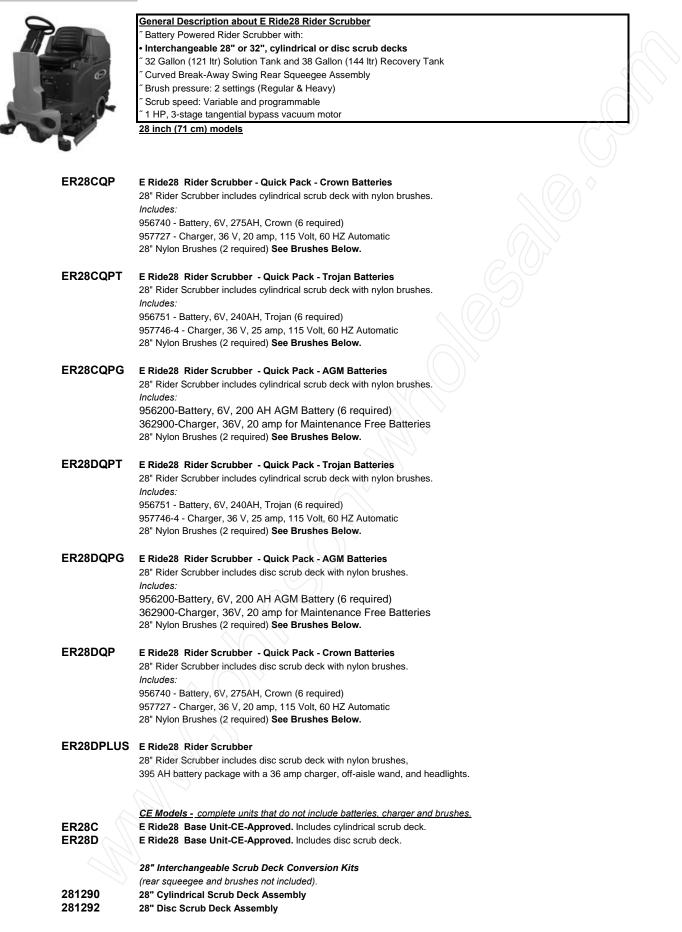
## Disc Scrub Brushes (2 required)

7513	13" Disc Brush Light Duty, Equipped with Aqua-Stop(2 required) WHITE
7517	13" Disc Brush Light Medium Duty, Equipped with Aqua-Stop (2 required) BLACK
7307.02	13" Disc Brush Medium Duty, Equipped with Aqua-Stop (2 required) GRAY
7515	13" Disc Brush Medium Heavy Duty, Equipped with Aqua-Stop (2 required) WHITE
7519	13" Disc Brush Heavy Duty, Equipped with Aqua-Stop (2 required) GRAY
7521	13" Disc Brush Heavy Extreme Duty, Equipped with Aqua-Stop(2 required) GREEN
7523	Pad Driver - Standard on 26" Quick Pack model.

#### Accessories

956210	Battery, 12V, 210 AH, Crown (3 required)	
957746-1	Charger, 36 V, 25 Amp, 115V, 60 HZ Automatic	
956748	AGM Battery, 36V, 234 AH (3 required)	
957746-2	Charger, 36 V, 25 Amp, 115V, 60 HZ Automatic	
172162	Front Squeegee Blade	
172163	Rear Squeegee Blade	
281859	Side Linatex Red Rubber Squeegee Set (2 required)	
281859U	Urethane Side Squeegee Blade	
K241850	Off Aisle Wand Kit for E Ride 24/26	
K-281072	Off Isle Extension Hose (use with K241850)	

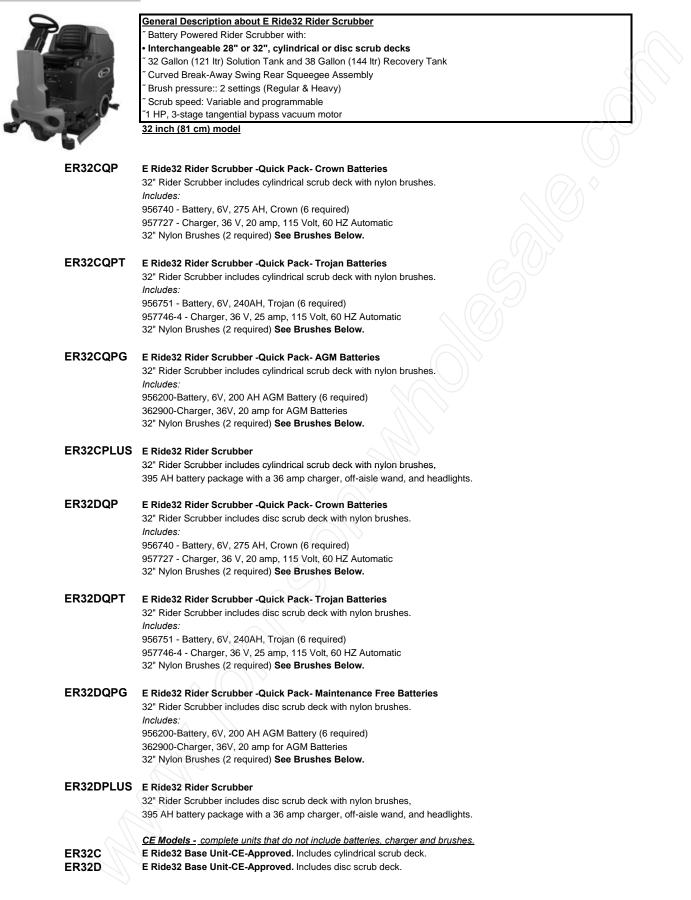
	General Description about E Ride30 Rider Scrubber
	<ul> <li><sup>"</sup> Battery Powered Rider Scrubber</li> <li>• Scrubbing Path: 30" (76 cm)</li> </ul>
	" 30 Gallon (113 ltr) Solution Tank and 30 Gallon (113 ltr) Recovery Tank
	" Coverage: 51,666 sq. ft. (4,800 sq. m)
1 1	"Automatic Retractable Squeegee in Reverse
	" Brush Motor: (2) 1HP (2 x .8 kw)
	" Drive Motor: 1HP (.8 kw)
	" Vacuum Motor: 3/4 HP (.55 kw) Equipped with Aqua-stop
-530-	″ LxHxW 65" x 57" x 38" (166x144x96 cm)
	" Weight with Batteries : 1,350 lbs (613 kg)
	QP in model number refers to "QUICK PACK" complete units with Crown Batteries
ER30QP	E Ride 30 Rider Scrubber - Quick Pack - Crown Batteries Includes:
	956747 - Battery, 6V, 275 AH, Crown (4 required)
	957756 - Charger, 24V, 30 Amp, 115V, 60Hz
	7524 - Pad Driver
ER30QPT	E Ride 30 Rider Scrubber - Quick Pack - Trojan Batteries
	Includes: 956752 - Battery, 6V, 260 AH, Trojan (4 required)
	957746-4 - Charger, 36V, 25 Amp, 115V, 60Hz
	7524 - Pad Driver
ER30QPG	E Ride 30 Rider Scrubber - Quick Pack - AGM Batteries Includes:
	956745 - Battery 312 AH AGM (4 required)
	957756-1 - Charger - 24Volt 30AH - for use with AGM Battery
	7524 - Pad Driver
	Disc Scrub Brushes (2 required)
7514	Disc Brush Light Duty, Equipped with Aqua-Stop (2 required) WHITE
7518	Disc Brush Light Medium Duty, Equipped with Aqua-Stop (2 required) BLACK
7308	Disc Brush Medium Duty, Equipped with Aqua-Stop (2 required) GRAY
7516	Disc Brush Medium Heavy Duty, Equipped with Aqua-Stop (2 required) WHITE
7520	Disc Brush Heavy Duty, Equipped with Aqua-Stop (2 required) GRAY
7522 7524	Disc Brush Heavy Extreme Duty, Equipped with Aqua-Stop (2 required) GREEN
7524	Pad Driver
	Accessories
956747	Battery, 6V, 275 AH, Crown (4 required)
957756	Charger, 24V, 30 Amp, 115V, 60Hz (For use with Wet batteries)
956745	Battery, 6V, 312 AH AGM
957756-1	Charger, 24V, 30 Amp, 115V, 60Hz For use with AGM batteries)
956744	Extended Run Time Battery, 6V, 325 AH (4 required)
957718	Charger, 24 V, 40 Amp, 120V, 60 HZ Automatic (For use with Wet batteries 956744 only)
01073890 90493560	Side Squeegee Front Polyurethane Blade (standard)
90494139	Rear Polyurethane Blade (standard)
01179170	Front Linatex Squeegee Blade
01179180	Rear Linatex Squeegee Blade
7091	Strobe Light



#### E Ride28 continued

	Cylindrical Scrub Brushes (2 required)	
281520	28" Nylon Brush .022 Bristle - Standard on 28" Quick	Pack model WHITE
281522	28" Polypropylene Brush .022 Bristle, BLACK	
281525	28" Powerscrub Brush 120 Grit, BROWN	
281526	28" Nylogrit Brush 80 Grit, GREEN	
281525	28" Scrubgrit Brush 180 Grit *WHILE SUPPLIES	
201525	28 Scrubylit Brush 180 Ght WHILE SOFFLIES	LAST, LIGHT GRAT
2242422	Disc Scrub Brushes (2 required) 14" Butcher Wire *WHILE SUPPLIES LAST*	
<b>3313133</b>		
3313135	14" Nylon - Standard on 28" Quick Pack model.	
3315494	14" Pad Drive W/Pad Holder	
3315386	14" Powergrit 120 AGS	$(\bigcirc)$
3313127	14" Powergrit 46 HDS *WHILE SUPPLIES LAST	*
3313125	14" Powergrit 80 S/S	
3332544	14" Midgrit, 180 grit	
	<u>Accessories</u>	
956740	Battery, 6V, 235AH, Crown (6 required)	
957727	Charger, 36 V, 20 amp, 115 Volt, 60 HZ Automatic	
956200	Battery, 6V, 200 AH AGM Battery (6 required)	
362900	Charger, 36V, 20 amp for AGM	
	Note: run time will decrease with AGM option	
281859	Side Linatex Red Rubber Squeegee (2 required)	
90493560	Front Urethane Squeegee Blade, Standard	
90494139	Rear Urethane Squeegee Blade, Standard	
01179170	Front Linatex Squeegee Blade	
01179180	Rear Linatex Squeegee Blade	
281859U	Side Urethane Squeegee	
	Field Installed Options	
281980	395 AH Battery Package including 36 amp charger	
281900	Off-Aisle Wand	
281990	Headlights	
281990	5	
201043	Safety Beacon	

- 281077 Solution Tank Drain Hose
- 281083 Tool Bucket



# Cylindrical Scrub Brushes (2 required) 281530 32" Nylon Brush .022 Bristle - Standard on 32" Quick Pack model. WHITE

- **281532** 32" Polypropylene Brush .022 Bristle. BLACK
- **281535** 32" Powerscrub Brush 320 Grit. BROWN
- 281536 32" Nylogrit Brush 80 Grit. GREEN

## Disc Scrub Brushes (2 required)

- 3313136 16" Nylon Standard on 32" Quick Pack model. BLACK
- 3315495 16" Pad Drive W/Pad Holder
- **3315385** 16" Powergrit 120 AGS. BROWN

## 3313128 16" Powergrit 46 HDS \*WHILE SUPPLIES LAST\* (DARK-BLUE)

- **3313126** 16" Powergrit 80 S/S. GREEN
- **3332545** 16" Midgrit, 180 grit. LIGHT GRAY

## Accessories

956740	Battery, 6V, 235AH, Crown (6 required)
957727	Charger, 36 V, 20 amp, 115 Volt, 60 HZ Automatic
956200	Battery, 6V, 200 AH AGM Battery (6 required)
362900	Charger, 36V, 20 amp for Maintenance Free Batteries
	Note: run time will decrease with AGM option
90494139	Front Urethane Squeegee Blade
90493560	Rear Urethane Squeegee Blade
01179170	Front Linatex Squeegee Blade
01179180	Rear Linatex Squeegee Blade
281859	Side Linatex Red Rubber Squeegee (2 required)
	Field Installed Options
281980	395 AH Battery Package including 36 amp charger
004000	

281980	395 AH Battery Package including 36 amp charge
281900	Off-Aisle Wand
281990	Headlights
281845	Safety Beacon
281077	Solution Tank Drain Hose
281083	Tool Bucket
K-281072	Off Isle Extension Hose (use with 281900)

## Current Model Brushes - Walk Behind Scrubbers

925901 925902 925903 925908 925907 931893 931892 931894 7943-01 7943-02 7943-03 7943-04 7943-05 7943-06 172117-1 172117-3 172117-4 172117-6	Standard Poly Brush (2 included) BLACK Soft Poly Brush (2 included) LIGHT GRAY Hard Poly Brush (2 included) BLUE Nylon Escalator Brush (2 included) BLUE Nylon Side Brush Kit (1 included) P14 (Port A Scrub 14) Light Scrub Brush (2 Included) - Light (Black) Medium Scrub Brush (2 Included) - Light (Black) Medium Scrub Brush (2 Included) - Heavy (Grey) E17 Scrubber 17" Aqua Stop Brush - LIGHT-MEDIUM PP.5, WHITE 17" Aqua Stop Brush - LIGHT-MEDIUM A/S K901. BLACK 17" Aqua Stop Brush - MEDIUM NYLON 600GR., GREY 17" Aqua Stop Brush - MEDIUM-HEAVY PP.8 WHITE 17" Aqua Stop Brush - HEAVY NYLON 180GR. GRAY 17" Aqua Stop Brush - HEAVY 2 NYL 120GR, GREEN	
925903 925908 925907 931893 931892 931894 7943-01 7943-02 7943-02 7943-03 7943-04 7943-05 7943-06 172117-1 172117-3 172117-4 172117-6	Hard Poly Brush (2 included) BLUE Nylon Escalator Brush (2 included) BLUE Nylon Side Brush Kit (1 included) P14 (Port A Scrub 14) Light Scrub Brush (2 Included) - Light (Black) Medium Scrub Brush (2 Included) - Light (Black) Medium Scrub Brush (2 Included) - Heavy (Grey) E17 Scrubber 17" Aqua Stop Brush - LIGHT-MEDIUM PP.5, WHITE 17" Aqua Stop Brush - LIGHT-MEDIUM A/S K901. BLACK 17" Aqua Stop Brush - LIGHT-MEDIUM A/S K901. BLACK 17" Aqua Stop Brush - MEDIUM NYLON 600GR., GREY 17" Aqua Stop Brush - MEDIUM-HEAVY PP.8 WHITE 17" Aqua Stop Brush - HEAVY NYLON 180GR. GRAY	
925908 925907 931893 931892 931894 7943-01 7943-02 7943-03 7943-04 7943-05 7943-06 172117-1 172117-3 172117-4 172117-6	Nylon Escalator Brush (2 included) BLUE Nylon Side Brush Kit (1 included) P14 (Port A Scrub 14) Light Scrub Brush (2 Included) - Light (Black) Medium Scrub Brush (2 Included) - Light (Black) Medium Scrub Brush (2 Included) - Heavy (Grey) E17 Scrubber 17" Aqua Stop Brush - LIGHT-MEDIUM PP.5, WHITE 17" Aqua Stop Brush - LIGHT-MEDIUM A/S K901. BLACK 17" Aqua Stop Brush - LIGHT-MEDIUM A/S K901. BLACK 17" Aqua Stop Brush - MEDIUM NYLON 600GR., GREY 17" Aqua Stop Brush - MEDIUM-HEAVY PP.8 WHITE 17" Aqua Stop Brush - HEAVY NYLON 180GR. GRAY	
925907 931893 931892 931894 7943-01 7943-02 7943-03 7943-04 7943-05 7943-06 172117-1 172117-3 172117-4 172117-6	Nylon Side Brush Kit (1 included) P14 (Port A Scrub 14) Light Scrub Brush (2 Included) - Light (Black) Medium Scrub Brush (Standard) (2 Included) - Medium (Blue) Heavy Scrub Brush (2 included) - Heavy (Grey) E17 Scrubber 17" Aqua Stop Brush - LIGHT-MEDIUM PP.5, WHITE 17" Aqua Stop Brush - LIGHT-MEDIUM A/S K901. BLACK 17" Aqua Stop Brush - MEDIUM NYLON 600GR., GREY 17" Aqua Stop Brush - MEDIUM-HEAVY PP.8 WHITE 17" Aqua Stop Brush - HEAVY NYLON 180GR. GRAY	
931893 931892 931894 7943-01 7943-02 7943-03 7943-04 7943-05 7943-06 172117-1 172117-3 172117-4 172117-6	P14 (Port A Scrub 14)         Light Scrub Brush (2 Included) - Light (Black)         Medium Scrub Brush (Standard) (2 Included) - Medium (Blue)         Heavy Scrub Brush (2 included) - Heavy (Grey)         E17 Scrubber         17" Aqua Stop Brush - LIGHT-MEDIUM PP.5, WHITE         17" Aqua Stop Brush - LIGHT-MEDIUM A/S K901. BLACK         17" Aqua Stop Brush - MEDIUM NYLON 600GR., GREY         17" Aqua Stop Brush - MEDIUM -HEAVY PP.8 WHITE         17" Aqua Stop Brush - MEDIUM-HEAVY PP.8 WHITE         17" Aqua Stop Brush - HEAVY NYLON 180GR. GRAY	
931892 931894 7943-01 7943-02 7943-03 7943-04 7943-05 7943-06 172117-1 172117-3 172117-4 172117-6	Light Scrub Brush (2 Included) - Light (Black) Medium Scrub Brush (Standard) (2 Included) - Medium (Blue) Heavy Scrub Brush (2 included) - Heavy (Grey) E17 Scrubber 17" Aqua Stop Brush - LIGHT-MEDIUM PP.5, WHITE 17" Aqua Stop Brush - LIGHT-MEDIUM A/S K901. BLACK 17" Aqua Stop Brush - MEDIUM NYLON 600GR., GREY 17" Aqua Stop Brush - MEDIUM-HEAVY PP.8 WHITE 17" Aqua Stop Brush - HEAVY NYLON 180GR. GRAY	
931892 931894 7943-01 7943-02 7943-03 7943-04 7943-05 7943-06 172117-1 172117-3 172117-4 172117-6	Medium Scrub Brush (Standard) (2 Included) - Medium (Blue) Heavy Scrub Brush (2 included) - Heavy (Grey) E17 Scrubber 17" Aqua Stop Brush - LIGHT-MEDIUM PP.5, WHITE 17" Aqua Stop Brush - LIGHT-MEDIUM A/S K901. BLACK 17" Aqua Stop Brush - MEDIUM NYLON 600GR., GREY 17" Aqua Stop Brush - MEDIUM-HEAVY PP.8 WHITE 17" Aqua Stop Brush - HEAVY NYLON 180GR. GRAY	
931894 7943-01 7943-02 7943-03 7943-04 7943-05 7943-06 172117-1 172117-3 172117-4 172117-6	Heavy Scrub Brush (2 included) - Heavy (Grey) E17 Scrubber 17" Aqua Stop Brush - LIGHT-MEDIUM PP.5, WHITE 17" Aqua Stop Brush - LIGHT-MEDIUM A/S K901. BLACK 17" Aqua Stop Brush - MEDIUM NYLON 600GR., GREY 17" Aqua Stop Brush - MEDIUM-HEAVY PP.8 WHITE 17" Aqua Stop Brush - HEAVY NYLON 180GR. GRAY	
7943-01 7943-02 7943-03 7943-04 7943-05 7943-06 172117-1 172117-3 172117-4 172117-6	E17 Scrubber 17" Aqua Stop Brush - LIGHT-MEDIUM PP.5, WHITE 17" Aqua Stop Brush - LIGHT-MEDIUM A/S K901. BLACK 17" Aqua Stop Brush - MEDIUM NYLON 600GR., GREY 17" Aqua Stop Brush - MEDIUM-HEAVY PP.8 WHITE 17" Aqua Stop Brush - HEAVY NYLON 180GR. GRAY	
7943-02 7943-03 7943-04 7943-05 7943-06 172117-1 172117-3 172117-4 172117-6	17" Aqua Stop Brush - LIGHT-MEDIUM PP.5, WHITE 17" Aqua Stop Brush - LIGHT-MEDIUM A/S K901. BLACK 17" Aqua Stop Brush - MEDIUM NYLON 600GR., GREY 17" Aqua Stop Brush - MEDIUM-HEAVY PP.8 WHITE 17" Aqua Stop Brush - HEAVY NYLON 180GR. GRAY	
7943-02 7943-03 7943-04 7943-05 7943-06 172117-1 172117-3 172117-4 172117-6	17" Aqua Stop Brush - LIGHT-MEDIUM A/S K901. BLACK 17" Aqua Stop Brush - MEDIUM NYLON 600GR., GREY 17" Aqua Stop Brush - MEDIUM-HEAVY PP.8 WHITE 17" Aqua Stop Brush - HEAVY NYLON 180GR. GRAY	
7943-03 7943-04 7943-05 7943-06 172117-1 172117-3 <mark>172117-4</mark> 172117-6	17" Aqua Stop Brush - MEDIUM NYLON 600GR., GREY 17" Aqua Stop Brush - MEDIUM-HEAVY PP.8 WHITE 17" Aqua Stop Brush - HEAVY NYLON 180GR. GRAY	
7943-04 7943-05 7943-06 172117-1 172117-3 <mark>172117-4</mark> 172117-6	17" Aqua Stop Brush - MEDIUM-HEAVY PP.8 WHITE 17" Aqua Stop Brush - HEAVY NYLON 180GR. GRAY	
7943-05 7943-06 172117-1 172117-3 <mark>172117-4</mark> 172117-6	17" Aqua Stop Brush - HEAVY NYLON 180GR. GRAY	
7943-06 172117-1 172117-3 <mark>172117-4</mark> 172117-6		
172117-1 172117-3 <mark>172117-4</mark> 172117-6		
172117-3 <mark>172117-4</mark> 172117-6	• •	
<mark>172117-4</mark> 172117-6	17" Nylon Brush - <i>Requires Tri-Lobe hub style</i>	
172117-6	17" Nylo-Grit Brush - <b>Requires Tri-Lobe hub style</b>	
	17" Strata-Grit Brush *WHILE SUPPLIES LAST*	
470447 0	17" Scrub-Grit Brush - <i>Requires Tri-Lobe hub style</i>	
172117-2	Pad Driver - For Tri-Lobe	
172517-2	Pad Driver (New Style)	
7951-01	E20 and H20 Scrubber Disc 20" Disc Auga Stop Brush - UGHT-MED PD 5, WHITE	
7951-01	20" Disc Auqa Stop Brush - LIGHT-MED PP.5 WHITE 20" Disc Aqua stop Brush- LIGHT-MEDIUM, K901. BLACK	
7951-02	20 Disc Aqua stop Brush - LIGHT-MEDIUM, K901. BLACK 20" Disc Aqua Stop Brush - MEDIUM NYLON 600GR, GREY	
7951-03	20" Disc Aqua Stop Brush - MEDIUM NYLON 600GR, GREY 20" Disc Aqua Stop Brush - MEDIUM-HEAVY PP.8. WHITE	
7951-05	20" Disc Aqua Stop Brush - HEAVY NYLON 180GR, GREY	
7951-06	20" Disc Aqua Stop Brush - HEAVY-2 NYL 120GR, GREEN	
172520-1	20" Nylon Brush. BLACK	
172520-3	20" Nylo-Grit Brush. GREEN	
172520-6	20" Scrub-Grit Brush. RED	
172520-2	Pad Driver	
	E20 Scrubber Cylindrical	
172320-1	20" Cylindrical Nylon Brush. BLUE	
172320-2	20" Cylindrical Polypropylene Brush. BLACK	
172320-3	20" Cylindrical Grit Brush. GRAY	
	E20S Scrubber Disc	
7951-01	20" Disc Auqa Stop Brush - LIGHT-MED PP.5 WHITE	
7951-02	20" Disc Aqua stop Brush - LIGHT-MEDIUM, K901. BLACK	
7951-03	20" Disc Aqua Stop Brush - MEDIUM NYLON 600GR, GREY	
7951-04	20" Disc Aqua Stop Brush - MEDIUM-HEAVY PP.8. WHITE	
7951-05	20" Disc Aqua Stop Brush - HEAVY NYLON 180GR, GREY	
7951-06	20" Disc Aqua Stop Brush - HEAVY-2 NYL 120GR, GREEN	
	New Hub Kit to accept Aqua Stop Brushes	
172520-1	20" Disc Nylon Brush - BLACK	
172520-3	20" Disc Nylo-Grit Brush -GREEN	
172520-6	20" Disc Scrub-Grit Brush RED	

Current Model Brushes - Walk Behind Scrubbers

	E24 Scrubber
'02 <b>1</b>	24" Cylindrical Brush Set Light Duty (2 included in set) BLACK
022	24" Cylindrical Brush Set Medium Duty (2 included in set) GREEN-GRAY
023	24" Cylindrical Brush Set Heavy Duty (2 included in set) BLUE-GRAY
	E26 and H26 Scrubber
513	13" Disc Brush Light Duty, Equipped with Aqua-Stop (2 required) WHITE
517	13" Disc Brush Light Medium Duty, Equipped with Aqua-Stop (2 required) BLACK
307.02	13" Disc Brush Medium Duty, Equipped with Aqua-Stop (2 required) LIGHT GRAY
515	13" Disc Brush Medium Heavy, Equipped with Aqua-Stop Duty (2 required) WHITE
519	13" Disc Brush Heavy Duty, Equipped with Aqua-Stop (2 required) GRAY
521	13" Disc Brush Heavy Extreme Duty, Equipped with Aqua-Stop (2 required) GREEN
523	Pad Driver
	E26ECO and H26ECO
′513	13" Disc Brush Light Duty, Equipped with Aqua-Stop(2 required) WHITE
′517	13" Disc Brush Light Medium Duty, Equipped with Aqua-Stop (2 required) BLACK
307.02	13" Disc Brush Medium Duty, Equipped with Aqua-Stop (2 required) LIGHT GRAY
515	13" Disc Brush Medium Heavy Duty, Equipped with Aqua-Stop (2 required) WHITE
′519	13" Disc Brush Heavy Duty, Equipped with Aqua-Stop (2 required) GRAY
′521	13" Disc Brush Heavy Extreme Duty, Equipped with Aqua-Stop(2 required) GREEN
	Phoenix 28 Scrubber
096	28" Cylindrical Brush Set Light Duty (2 included in set) BLACK
099	28" Cylindrical Brush Set Medium Duty (2 included in set) GREEN-GRAY
<b>'</b> 094	28" Cylindrical Brush Set Heavy Duty (2 included in set) BLUE-GRAY
	E30 ECO Scrubber
′514	Disc Brush Light Duty, Equipped with Aqua-Stop (2 required) WHITE
'518	Disc Brush Light Medium Duty, Equipped with Aqua-Stop (2 required) BLACK
<b>'308</b>	Disc Brush Medium Duty, Equipped with Aqua-Stop (2 required) GRAY
′516	Disc Brush Medium Heavy Duty, Equipped with Aqua-Stop (2 required) WHITE
<b>'</b> 520	Disc Brush Heavy Duty, Equipped with Aqua-Stop (2 required) GRAY
522	Disc Brush Heavy Extreme Duty, Equipped with Aqua-Stop (2 required) GREEN
	Phoenix 30 Scrubber
′514	Disc Brush Light Duty, Equipped with Aqua-Stop (2 required) WHITE
'518	Disc Brush Light Medium Duty, Equipped with Aqua-Stop (2 required) BLACK
'308	Disc Brush Medium Duty, Equipped with Aqua-Stop (2 required) GRAY
'516	Disc Brush Medium Heavy Duty, Equipped with Aqua-Stop (2 required) WHITE
<b>'</b> 520	Disc Brush Heavy Duty, Equipped with Aqua-Stop (2 required) GRAY
'522	Disc Brush Heavy Extreme Duty, Equipped with Aqua-Stop (2 required) GREEN
'524	Pad Driver
	Phoenix 33 Scrubber
806	Disc Brush Light Medium Duty, Equipped with Aqua-Stop (2 required) WHITE
7816	Disc Brush Light Medium Duty, for structured floor, Equipped with Aqua-Stop (2 required) BLACK
7826	Disc Brush Medium Heavy Duty, Equipped with Aqua-Stop (2 required) GRAY
7836	Disc Brush Medium Heavy Duty, for structured floor, Equipped with Aqua-Stop (2 required) WHITE
7843	Disc Brush Heavy Duty, Equipped with Aqua-Stop (2 required) GRAY
7845	Disc Brush Heavy Extreme Duty, Equipped with Aqua-Stop (2 required) GREEN
7857	Pad Driver

For E Ride models, please see individual price page for brush list and description

## **Discontinued Scrubbers - Brush Part Numbers**

	170 Scrubber	
430034	Nylon Brush, BLACK	
430137 430144	Dyna-Scrub Brush, LIGHT BLUE	
430144 430111	Power-Scrub Brush. RUST Poly-Grit Brush. GREEN	
430108	Pad Driver	
430100	200X Scrubber	
381039	Nylon Brush. BLACK	-)/
381037	Power-Scrub Brush. RUST	
381040	Poly-Grit Brush. GREEN	
381038	Pad Driver	
	240X Scrubber	
260004	Nylon Brush. BLACK	
260208	Power-Scrub Brush. RUST	
260005	Poly-Grit Brush. GREEN	
260002-1	Pad Driver	
	320 Models	
430034	Nylon Brush. BLACK	
430137	Dyna-Scrub Brush. LIGHT BLUE	
430144	Power-Scrub Brush. RUST	
430111	Poly-Grit Brush. GREEN	
430108	Pad holder	
430036	Clutch Plate	
	380/3800 Models	
381039	Nylon Brush. BLACK	
381037	Power-Scrub Brush. RUST	
381040	Poly-Grit Brush. GREEN	
381038	Pad holder	
430036	Clutch Plate	
260004	260 Models	
260004 260208	Nylon Brush, BLACK	
260208	Power-Scrub Brush. RUST Poly-Grit Brush. GREEN	
260003	Pad holder for 260 model only	
430036	Clutch Plate	
400000	E30 and H30 Scrubber	
7514		
	Disc Brush Light Duty. Equipped with Adua-Stop (2 required) while	
	Disc Brush Light Duty, Equipped with Aqua-Stop (2 required) WHITE Disc Brush Light Medium Duty, Equipped with Aqua-Stop (2 required) BLACK	
7518	Disc Brush Light Medium Duty, Equipped with Aqua-Stop (2 required) BLACK	
7518 7308 7516	Disc Brush Light Medium Duty, Equipped with Aqua-Stop (2 required) BLACK Disc Brush Medium Duty, Equipped with Aqua-Stop (2 required) GRAY	
7518 7308 7516	Disc Brush Light Medium Duty, Equipped with Aqua-Stop (2 required) BLACK	
7518 7308 7516 7520	Disc Brush Light Medium Duty, Equipped with Aqua-Stop (2 required) BLACK Disc Brush Medium Duty, Equipped with Aqua-Stop (2 required) GRAY Disc Brush Medium Heavy Duty, Equipped with Aqua-Stop (2 required) WHITE Disc Brush Heavy Duty, Equipped with Aqua-Stop (2 required) GRAY	
7518 7308	Disc Brush Light Medium Duty, Equipped with Aqua-Stop (2 required) BLACK Disc Brush Medium Duty, Equipped with Aqua-Stop (2 required) GRAY Disc Brush Medium Heavy Duty, Equipped with Aqua-Stop (2 required) WHITE	
7518 7308 7516 7520 7522	Disc Brush Light Medium Duty, Equipped with Aqua-Stop (2 required) BLACK Disc Brush Medium Duty, Equipped with Aqua-Stop (2 required) GRAY Disc Brush Medium Heavy Duty, Equipped with Aqua-Stop (2 required) WHITE Disc Brush Heavy Duty, Equipped with Aqua-Stop (2 required) GRAY Disc Brush Heavy Extreme Duty, Equipped with Aqua-Stop (2 required) GREEN Pad Driver	
7518 7308 7516 7520 7522	Disc Brush Light Medium Duty, Equipped with Aqua-Stop (2 required) BLACK Disc Brush Medium Duty, Equipped with Aqua-Stop (2 required) GRAY Disc Brush Medium Heavy Duty, Equipped with Aqua-Stop (2 required) WHITE Disc Brush Heavy Duty, Equipped with Aqua-Stop (2 required) GRAY Disc Brush Heavy Extreme Duty, Equipped with Aqua-Stop (2 required) GREEN	
7518 7308 7516 7520 7522	Disc Brush Light Medium Duty, Equipped with Aqua-Stop (2 required) BLACK Disc Brush Medium Duty, Equipped with Aqua-Stop (2 required) GRAY Disc Brush Medium Heavy Duty, Equipped with Aqua-Stop (2 required) WHITE Disc Brush Heavy Duty, Equipped with Aqua-Stop (2 required) GRAY Disc Brush Heavy Extreme Duty, Equipped with Aqua-Stop (2 required) GREEN Pad Driver	
7518 7308 7516 7520 7522	Disc Brush Light Medium Duty, Equipped with Aqua-Stop (2 required) BLACK Disc Brush Medium Duty, Equipped with Aqua-Stop (2 required) GRAY Disc Brush Medium Heavy Duty, Equipped with Aqua-Stop (2 required) WHITE Disc Brush Heavy Duty, Equipped with Aqua-Stop (2 required) GRAY Disc Brush Heavy Extreme Duty, Equipped with Aqua-Stop (2 required) GREEN Pad Driver	
7518 7308 7516 7520 7522	Disc Brush Light Medium Duty, Equipped with Aqua-Stop (2 required) BLACK Disc Brush Medium Duty, Equipped with Aqua-Stop (2 required) GRAY Disc Brush Medium Heavy Duty, Equipped with Aqua-Stop (2 required) WHITE Disc Brush Heavy Duty, Equipped with Aqua-Stop (2 required) GRAY Disc Brush Heavy Extreme Duty, Equipped with Aqua-Stop (2 required) GREEN Pad Driver	
7518 7308 7516 7520 7522	Disc Brush Light Medium Duty, Equipped with Aqua-Stop (2 required) BLACK Disc Brush Medium Duty, Equipped with Aqua-Stop (2 required) GRAY Disc Brush Medium Heavy Duty, Equipped with Aqua-Stop (2 required) WHITE Disc Brush Heavy Duty, Equipped with Aqua-Stop (2 required) GRAY Disc Brush Heavy Extreme Duty, Equipped with Aqua-Stop (2 required) GREEN Pad Driver	
7518 7308 7516 7520 7522	Disc Brush Light Medium Duty, Equipped with Aqua-Stop (2 required) BLACK Disc Brush Medium Duty, Equipped with Aqua-Stop (2 required) GRAY Disc Brush Medium Heavy Duty, Equipped with Aqua-Stop (2 required) WHITE Disc Brush Heavy Duty, Equipped with Aqua-Stop (2 required) GRAY Disc Brush Heavy Extreme Duty, Equipped with Aqua-Stop (2 required) GREEN Pad Driver	
7518 7308 7516 7520 7522	Disc Brush Light Medium Duty, Equipped with Aqua-Stop (2 required) BLACK Disc Brush Medium Duty, Equipped with Aqua-Stop (2 required) GRAY Disc Brush Medium Heavy Duty, Equipped with Aqua-Stop (2 required) WHITE Disc Brush Heavy Duty, Equipped with Aqua-Stop (2 required) GRAY Disc Brush Heavy Extreme Duty, Equipped with Aqua-Stop (2 required) GREEN Pad Driver	
7518 7308 7516 7520 7522	Disc Brush Light Medium Duty, Equipped with Aqua-Stop (2 required) BLACK Disc Brush Medium Duty, Equipped with Aqua-Stop (2 required) GRAY Disc Brush Medium Heavy Duty, Equipped with Aqua-Stop (2 required) WHITE Disc Brush Heavy Duty, Equipped with Aqua-Stop (2 required) GRAY Disc Brush Heavy Extreme Duty, Equipped with Aqua-Stop (2 required) GREEN Pad Driver	
7518 7308 7516 7520 7522	Disc Brush Light Medium Duty, Equipped with Aqua-Stop (2 required) BLACK Disc Brush Medium Duty, Equipped with Aqua-Stop (2 required) GRAY Disc Brush Medium Heavy Duty, Equipped with Aqua-Stop (2 required) WHITE Disc Brush Heavy Duty, Equipped with Aqua-Stop (2 required) GRAY Disc Brush Heavy Extreme Duty, Equipped with Aqua-Stop (2 required) GREEN Pad Driver	
7518 7308 7516 7520 7522	Disc Brush Light Medium Duty, Equipped with Aqua-Stop (2 required) BLACK Disc Brush Medium Duty, Equipped with Aqua-Stop (2 required) GRAY Disc Brush Medium Heavy Duty, Equipped with Aqua-Stop (2 required) WHITE Disc Brush Heavy Duty, Equipped with Aqua-Stop (2 required) GRAY Disc Brush Heavy Extreme Duty, Equipped with Aqua-Stop (2 required) GREEN Pad Driver	
7518 7308 7516 7520 7522	Disc Brush Light Medium Duty, Equipped with Aqua-Stop (2 required) BLACK Disc Brush Medium Duty, Equipped with Aqua-Stop (2 required) GRAY Disc Brush Medium Heavy Duty, Equipped with Aqua-Stop (2 required) WHITE Disc Brush Heavy Duty, Equipped with Aqua-Stop (2 required) GRAY Disc Brush Heavy Extreme Duty, Equipped with Aqua-Stop (2 required) GREEN Pad Driver	
7518 7308 7516 7520 7522	Disc Brush Light Medium Duty, Equipped with Aqua-Stop (2 required) BLACK Disc Brush Medium Duty, Equipped with Aqua-Stop (2 required) GRAY Disc Brush Medium Heavy Duty, Equipped with Aqua-Stop (2 required) WHITE Disc Brush Heavy Duty, Equipped with Aqua-Stop (2 required) GRAY Disc Brush Heavy Extreme Duty, Equipped with Aqua-Stop (2 required) GREEN Pad Driver	
7518 7308 7516 7520 7522	Disc Brush Light Medium Duty, Equipped with Aqua-Stop (2 required) BLACK Disc Brush Medium Duty, Equipped with Aqua-Stop (2 required) GRAY Disc Brush Medium Heavy Duty, Equipped with Aqua-Stop (2 required) WHITE Disc Brush Heavy Duty, Equipped with Aqua-Stop (2 required) GRAY Disc Brush Heavy Extreme Duty, Equipped with Aqua-Stop (2 required) GREEN Pad Driver	
7518 7308 7516 7520 7522	Disc Brush Light Medium Duty, Equipped with Aqua-Stop (2 required) BLACK Disc Brush Medium Duty, Equipped with Aqua-Stop (2 required) GRAY Disc Brush Medium Heavy Duty, Equipped with Aqua-Stop (2 required) WHITE Disc Brush Heavy Duty, Equipped with Aqua-Stop (2 required) GRAY Disc Brush Heavy Extreme Duty, Equipped with Aqua-Stop (2 required) GREEN Pad Driver	
7518 7308 7516 7520 7522	Disc Brush Light Medium Duty, Equipped with Aqua-Stop (2 required) BLACK Disc Brush Medium Duty, Equipped with Aqua-Stop (2 required) GRAY Disc Brush Medium Heavy Duty, Equipped with Aqua-Stop (2 required) WHITE Disc Brush Heavy Duty, Equipped with Aqua-Stop (2 required) GRAY Disc Brush Heavy Extreme Duty, Equipped with Aqua-Stop (2 required) GREEN Pad Driver	
7518 7308 7516 7520 7522	Disc Brush Light Medium Duty, Equipped with Aqua-Stop (2 required) BLACK Disc Brush Medium Duty, Equipped with Aqua-Stop (2 required) GRAY Disc Brush Medium Heavy Duty, Equipped with Aqua-Stop (2 required) WHITE Disc Brush Heavy Duty, Equipped with Aqua-Stop (2 required) GRAY Disc Brush Heavy Extreme Duty, Equipped with Aqua-Stop (2 required) GREEN Pad Driver	
7518 7308 7516 7520 7522	Disc Brush Light Medium Duty, Equipped with Aqua-Stop (2 required) BLACK Disc Brush Medium Duty, Equipped with Aqua-Stop (2 required) GRAY Disc Brush Medium Heavy Duty, Equipped with Aqua-Stop (2 required) WHITE Disc Brush Heavy Duty, Equipped with Aqua-Stop (2 required) GRAY Disc Brush Heavy Extreme Duty, Equipped with Aqua-Stop (2 required) GREEN Pad Driver	
7518 7308 7516 7520 7522	Disc Brush Light Medium Duty, Equipped with Aqua-Stop (2 required) BLACK Disc Brush Medium Duty, Equipped with Aqua-Stop (2 required) GRAY Disc Brush Medium Heavy Duty, Equipped with Aqua-Stop (2 required) WHITE Disc Brush Heavy Duty, Equipped with Aqua-Stop (2 required) GRAY Disc Brush Heavy Extreme Duty, Equipped with Aqua-Stop (2 required) GREEN Pad Driver	
7518 7308 7516 7520 7522	Disc Brush Light Medium Duty, Equipped with Aqua-Stop (2 required) BLACK Disc Brush Medium Duty, Equipped with Aqua-Stop (2 required) GRAY Disc Brush Medium Heavy Duty, Equipped with Aqua-Stop (2 required) WHITE Disc Brush Heavy Duty, Equipped with Aqua-Stop (2 required) GRAY Disc Brush Heavy Extreme Duty, Equipped with Aqua-Stop (2 required) GREEN Pad Driver	
7518 7308 7516 7520 7522	Disc Brush Light Medium Duty, Equipped with Aqua-Stop (2 required) BLACK Disc Brush Medium Duty, Equipped with Aqua-Stop (2 required) GRAY Disc Brush Medium Heavy Duty, Equipped with Aqua-Stop (2 required) WHITE Disc Brush Heavy Duty, Equipped with Aqua-Stop (2 required) GRAY Disc Brush Heavy Extreme Duty, Equipped with Aqua-Stop (2 required) GREEN Pad Driver	
7518 7308 7516 7520 7522	Disc Brush Light Medium Duty, Equipped with Aqua-Stop (2 required) BLACK Disc Brush Medium Duty, Equipped with Aqua-Stop (2 required) GRAY Disc Brush Medium Heavy Duty, Equipped with Aqua-Stop (2 required) WHITE Disc Brush Heavy Duty, Equipped with Aqua-Stop (2 required) GRAY Disc Brush Heavy Extreme Duty, Equipped with Aqua-Stop (2 required) GREEN Pad Driver	
7518 7308 7516 7520 7522	Disc Brush Light Medium Duty, Equipped with Aqua-Stop (2 required) BLACK Disc Brush Medium Duty, Equipped with Aqua-Stop (2 required) GRAY Disc Brush Medium Heavy Duty, Equipped with Aqua-Stop (2 required) WHITE Disc Brush Heavy Duty, Equipped with Aqua-Stop (2 required) GRAY Disc Brush Heavy Extreme Duty, Equipped with Aqua-Stop (2 required) GREEN Pad Driver	
7518 7308 7516 7520 7522	Disc Brush Light Medium Duty, Equipped with Aqua-Stop (2 required) BLACK Disc Brush Medium Duty, Equipped with Aqua-Stop (2 required) GRAY Disc Brush Medium Heavy Duty, Equipped with Aqua-Stop (2 required) WHITE Disc Brush Heavy Duty, Equipped with Aqua-Stop (2 required) GRAY Disc Brush Heavy Extreme Duty, Equipped with Aqua-Stop (2 required) GREEN Pad Driver	
7518 7308 7516 7520 7522	Disc Brush Light Medium Duty, Equipped with Aqua-Stop (2 required) BLACK Disc Brush Medium Duty, Equipped with Aqua-Stop (2 required) GRAY Disc Brush Medium Heavy Duty, Equipped with Aqua-Stop (2 required) WHITE Disc Brush Heavy Duty, Equipped with Aqua-Stop (2 required) GRAY Disc Brush Heavy Extreme Duty, Equipped with Aqua-Stop (2 required) GREEN Pad Driver	
7518 7308 7516 7520 7522	Disc Brush Light Medium Duty, Equipped with Aqua-Stop (2 required) BLACK Disc Brush Medium Duty, Equipped with Aqua-Stop (2 required) GRAY Disc Brush Medium Heavy Duty, Equipped with Aqua-Stop (2 required) WHITE Disc Brush Heavy Duty, Equipped with Aqua-Stop (2 required) GRAY Disc Brush Heavy Extreme Duty, Equipped with Aqua-Stop (2 required) GREEN Pad Driver	

## **Discontinued Scrubbers - Brush Part Numbers**

	SCV 24 Cylindrical Scrub Brushes (2 required)	
241520	24" Nylon Brush .022 Bristle - Standard on 24" Quick Pack model. WHITE	
241522	24" Polypropylene Brush .022 Bristle. BLACK	
241527	24" Stratagrit Brush 46 Grit. DARK BLUE	
241526	24" Nylogrit Brush 80 Grit. GREEN	
241525	24" Powerscrub Brush 120 Grit. BROWN	
241529	24" Scrubgrit Brush 180 Grit. LIGHT GRAY	
	SCV 24 Disc Scrub Brushes (2 required)	
241620	12" Nylon .022 Bristle- Standard on 24" Quick Pack model. WHITE	
241621	12" Nylon .028 Bristle. BLACK	
241618	12" Pad Drive W/Pad Holder	
241623	12" Powergrit 120 Grit. BROWN	
241622	12" Dynascrub, 500 Grit. LIGHT BLUE	
	SCV 26 Cylindrical Scrub Brushes (2 required)	
241530	26" Nylon Brush .022 Bristle - Standard on 26" Quick Pack model. WHITE	
	-	
241532	26" Polypropylene Brush .022 Bristle. BLACK	
241537	26" Stratagrit Brush 46 Grit. DARK BLUE	
241536	26" Nylogrit Brush 80 Grit. GREEN	
241535	26" Powerscrub Brush 120 Grit. BROWN	
241539	26" Scrubgrit Brush 180 Grit. LIGHT GRAY	
	SCV 26 Disc Scrub Brushes (2 required)	
241630	13" Nylon .022 Bristle- Standard on 26" Quick Pack model. BLACK	
241631	13" Nylon .028 Bristle. BLACK	
241619	13" Pad Drive W/Pad Holder	
241635	13" Powergrit 46 Grit. DARK BLUE	
241634	13" Powergrit 80 Grit. GREEN	
241633	13" Powergrit 120 Grit. BROWN	
241632	13" Dyna Scrub 500 Grit. LIGHT BLUE	

#### **Brush Descriptions**


Bassine Brush	Natural Fiber ( <b>Dark Brown)</b> Recommended for light duty general cleaning, acid etching
Nylon Brush	Nylon <b>(Black)</b> Recommended for general cleaning & scrubbing vinyl floors, ceramic tile & concrete floors
Dyna-Scrub Brush	Nylon impregnated w/500 Grit silicon carbide, fine bristle, dense fill <b>(Light Blue)</b> Recommended for general scrubbing, vinyl tile, ceramic tile, epoxy floors, urethane finish, uneven concrete floors
PowerScrub Brush	Nylon impregnatedw/120 grit silicon carbide, coarse bristle ( Rust) Recommended for Moderate aggressive scrubbing on tile and concrete floors
Poly-Grit Brush	Nylon impregnated w/80 grit silicon carbide, coarse bristle (Green) Recommended for aggressive stripping and scrubbing of tile floors, unfinished concrete floors
Strata-Grit Brush	Nylon Impregnated w/46 grit silicon carbide, coarse bristle (Dark Blue) Recommended for Heavy duty stripping/scrubbing unfinished concrete
	All pad holders require pads. Minuteman does not provide pads. Refer to the chart below to match the color of the pad to the desired performance.

Scrub-Grit A Nylon filament with silicon carbide grit for more aggressive scrubbing of floors and grout. Great for medium and deep scrubbing of resilient floors, terrazzo, quarry tile and concrete brick. Recommended by manufacturers for effectively cleaning non-slip floors.

Pad Color	Used For
Synthetic Neutral	Polishing; optimum performance when used on a burnisher of 2000 rpm's or greater.
Black	Stripping and thorough scrubbing; the most aggressive of pads.
Green	Scrubbing and general cleaning on a conventional floor machine.
Tan	Polishing or spray-buffing; for use with burnisher - not to exceed 1500 rpm's.
White	Polishing, most appropriate with a conventional floor machine up to 300 rpm's.
Red	Spray buffing; used only with a floor machine up to 1000 rpm's.
Blue	Scrubbing and general cleaning on a conventional floor machine.

## Brush Cross Reference

New descriptions cross referenced to previous descriptions



## Light Duty Brush is equal to Nylon Brush



## Light Medium Duty Brush is equal to Nylon Brush





Medium Duty Brush is equal to Dyna Scrub Brush



Heavy Duty Brush *is equal to* Poly Grit Brush



Heavy Extreme Duty Brush is equal to Strata Grit Brush

## Current Model Standard and Optional Squeegee Blades

	P14 (Port A Scrub 14)	
31224	Front Squeegee Blade (2 required per side)	
31233	Rear Squeegee Blade (2 required)	
31235	Side Squeegee Blade (2 required)	
	E17 Scrubber	
10065	Squeegee Blade Gum Rubber Straight	
(-E17SQ	Optional 30" Parabolic Squeegee for 17" Brush Driven Models	
31717	Narrow Aisle Straight Squeegee	
1-145	Blade Only for Narrow Squeegee Assy	
	E20 Scrubber	
10065	Squeegee Blade Gum Rubber Straight	
31717	Narrow Aisle Straight Squeegee	
1-145	Blade Only for Narrow Squeegee Assy	
	E20S and H20 Scrubber	
72162	Poly Urethane Squeegee Replacement Blade (Front) H20TD Only	
72163	Poly Urethane Squeegee Replacement Blade (Rear) H20TD Only	
72272	Polyurethane Squeegee Replacement Blade (Front) Brush Drive Models	
72273	Polyurethane Squeegee Replacement Blade (Rear) Brush Drive Models	
72282	34" Linatex Squeegee Blade - Front	
72283	34" Linatex Squeegee Blade - Rear	
	E24 Scrubber	
1179170	Front Linatex Squeegee Blade	
1179180	Rear Linatex Squeegee Blade	
	E26 and H26 ECO Scrubber	
0493560	Front Polyurethane Squeegee Blade	
0493300	Rear Polyurethane Squeegee Blade	
1179170	Front Linatex Squeegee Blade	
1179180		
1179100	Rear Linatex Squeegee Blade	
4070700	Phoenix 28 Scrubber	
1079790	Front Polyurethane Blade	
1079780	Rear Polyurethane Blade	
1179190	Front Linatex Squeegee Blade	
1179200	Rear Linatex Squeegee Blade	
	E30 ECO Scrubber	
0493560	Front Polyurethane Squeegee Blade	
0494139	Rear Polyurethane Squeegee Blade	
01179170	Front Linatex Squeegee Blade	
01179180	Rear Linatex Squeegee Blade	
	Phoenix 30 Scrubber	
)1179190	Front Linatex Squeegee Blade	
1179200	Rear Linatex Squeegee Blade	
	Phoenix 33 Scrubber	
01079790	Front Polyurethane Squeegee Blade	
1079780	Rear Polyurethane Squeegee Blade	
01179190	Front Linatex Squeegee Blade	
1179200	Rear Linatex Squeegee Blade	
	ERide26 Scrubbers	
281859	Side Linatex Red Rubber Squeegee Set	
81859U	Urethane Side Squeegee	
	ERide30 Scrubber	
1073890	Side Squeegee	
0493560	Front Polyurethane Blade (standard)	
0494139	Rear Polyurethane Blade (standard)	
1179170	Front Linatex Squeegee Blade	
1179180	Rear Linatex Squeegee Blade	
	rear Emalex oqueeyee Diale	

Squeegee Blades

	170 Scrubber
1-145	Gum Rubber, Standard on 170
1-146	Linatex, Oil Resistant
4-171	Solid, (No Slits) for Rough Floors, Quarry Tile
7-145-P	Forward/Reverse (Blue) Abrasion Resistant
	200 Scrubbers
10025	Neoprene, Long Slits, Black, Straight Squeegee for Smooth Floors
10065	Gum Rubber, Straight Squeegee
10354	Gum Rubber, Front, Standard Curved Squeegee
10352	Gum Rubber, Rear, Standard Curved Squeegee
10500	Red Gum, Rear, Oil Resistant, Curved
10501	Red Gum, Front, Oil Resistant, Curved
10504	Gum Rubber (No Slits) Curved , Quarry Tile
10503	Red Gum (No Slits) Curved, Oil Resistant, Quarry Tile
10102	Reinforcement Blade, to use with standard & oil resistant curved squeegee
	<u>200X &amp; 240X</u>
60220	Red Gum, Rear, Oil Resistant (Old Style)
00334	Red Gum, Front, Oil Resistant (Old Style)
60263	Gum Rubber, Rear (Old Style)
60322	Gum Rubber, Front (Old Style)
60223	Red Gum, Front (No Slits), Oil Resistant, Quarry Tile
60242	Gum, Front (New Style with Latches)
60243	Gum, Rear (New Style with Latches)
60264	Reinforcement Blade to use with standard & oil resistant curved squeegees (Old Style)
	260 Scrubbers
60263	Gum Rubber, Rear (Old Style)
60265	Gum Rubber, Front (Old Style)
60220	Red Gum, Rear, Oil Resistant (Old Style)
60221	Red Gum, Front, Oil Resistant (Old Style)
60322	Gum Rubber, Front (9 Slits), Rough Floors (Old Style)
60223	Red Gum (No Slits), Oil Resistant, Quarry Tile (Old Style)
60400	Gum Rubber, (No Slits) Quarry Tile, Rough Floors (Old Style)
60264	Reinforcement Blade to use with standard & oil resistant curved squeegees (Old Style)
20015	Gum Rubber, Rear, Standard (New Style with Latches)
20014	Gum Rubber, Front, Standard (New Style with Latches)
20017	Linatex, Rear, Oil Resistant (New Style with Latches)
20016	Linatex, Front, Oil Resistant (New Style with Latches)
	ES260 & ES320 Scrubbers
81786	Gum Rubber, Rear 28", Standard
81785	Gum Rubber, Front 28", Standard
81788	Linatex, Rear 28", Oil Resistant
81787	Linatex, Front 28", Oil Resistant
81785U	Polyurethane, Front, Oil Resistant
81786U	Polyurethane, Rear, Oil Resistant
	ES2832 Scrubbers
20951	Gum Rubber, Rear, Standard
20950	Gum Rubber, Front, Standard
20976	Linatex, Rear, Oil Resistant
20975	Linatex, Front, Oil Resistant
20950U	Polyurethane, Front, Oil Resistant
20951U	Polyurethane, Rear, Oil Resistant
20014	Gum Rubber, Front, HD Models Only
20015	Gum Rubber, Rear, HD Models Only
20016	Linatex, Front, HD Models Only
20017	Linatex, Rear, HD Models Only
	E28 Scrubber
1079790	Front Polyurethane Blade
1079780	Rear Polyurethane Blade
1179190 🖉	Front Linatex Squeegee Blade

## Squeegee Blades (continued)

	320
320194	<u>320</u> Gum Rubber, Rear, Standard (Old Style)
320194	Gum Rubber, Front, Standard (Old Style)
320261	Red Gum, Rear, Oil Resistant (Old Style)
320262	Red Gum, Front, Oil Resistant (Old Style)
320451	Gum Rubber (9 Slits) Quarry Tile, Rough Floors (Old Style)
320452	Gum Rubber (No Slits) Quarry Tile, Rough Floors (Old Style)
320195	Reinforcement Blade to use with standard & oil resistant curved squeegees (Old Style)
320015	Gum Rubber, Rear, Standard (New Style with Latches)
320014	Gum Rubber, Front, Standard (New Style with Latches)
820017	Linatex, Rear, Oil Resistant (New Style with Latches)
820016	Linatex, Front, Oil Resistant (New Style with Latches)
	H30 Scrubber
01079790	Front Polyurethane Squeegee Blade
01079780	Rear Polyurethane Squeegee Blade
	E33 Scrubber
1079790	Front Polyurethane Squeegee Blade
01079780	Rear Polyurethane Squeegee Blade
01179190	Front Linatex Squeegee Blade
01179200	Rear Linatex Squeegee Blade
	SCV24/26 & E Ride28 Scrubbers
81764	Gum Rubber, Rear, Standard
81763	Gum Rubber, Front, Standard
81766	Linatex, Rear, Oil Resistant
81767	Linatex, Front, Oil Resistant
281763U	Polyurethane, Front, Oil Resistant
281764U	Polyurethane, Rear, Oil Resistant
281859U	Polyurethane, Side, Oil Resistant
	E Ride32 Scrubbers
0493560	Front Urethane Squeegee Blade
0494139	Rear Urethane Squeegee Blade
01179170	Front Linatex Squeegee Blade
01179180	Rear Linatex Squeegee Blade
281859	Side Linatex Red Rubber Squeegee (2 required)
281859U	Polyurethane, Side, Oil Resistant

#### Wet Batteries & 115V Chargers

	E17 & E20 & H20 (on-board charger)
56712	<u>E17 &amp; E20 &amp; H20 (</u> on-board charger) Battery, 12V, 115 AH, Crown (2 required)
56753	130 AH, 12V, Battery, Trojan (2 required) for Traction Drive Model Only
56754	115 AH, 12V Battery, Trojan (2 required) for Brush Drive Model Only
956100	100 AH, 12V, AGM Battery (2 required)
	E20S (on-board charger)
956712	Battery, 12V, 115 AH, Crown (2 required)
956753	130 AH, 12V, Battery , Trojan (2 required)
956135	135 AH, 12V, AGM Battery (2 required)
	E20 ECO (on-board charger)
956712	115 AH, 12V, Battery, Crown (2 required) Brush Driven Model Only
956140	140 AH, 12V, Battery, Crown (2 required)
956753	130 AH, 12V, Battery , Trojan (2 required) for Traction Drive Model Only
956754 956100	115 AH, 12V Battery, Trojan (2 required) for Brush Drive Model Only
956135	100 AH, 12V, AGM Battery (2 required) 135 AH, 12V, AGM Battery (2 required)
550155	E24 & E26 & H26 & E28 & E30 & H30(on-board charger)
956740	235 AH, 6V, Battery, Crown (4 required)
956751	240 AH, 6V, Battery, Trojan (4 required)
956200	200 AH, 6V, AGM Battery (4 required)
	E26 ECO & H26 ECO (on-board charger)
956712	115 AH, 12V, Battery, Crown (2 required) Brush Driven Model Only
956140	140 AH, 12V, Battery, Crown (2 required)
956753	130 AH, 12V, Battery, Trojan (2 required) for Traction Drive Model Only
956754	115 AH, 12V Battery, Trojan (2 required) for Brush Drive Model Only
956100	100 AH, 12V, AGM Battery (2 required)
956135	135 AH, 12V, AGM Battery (2 required)
	E30 ECO (on-board charger)
956740	235 AH, 6V, Battery, Crown (4 required)
956751	240 AH, 6V, Battery, Trojan (4 required)
956749	260 AH, 6V, AGM Battery (4 required)
	Phoenix 28 (on-board charger)
956752	260 AH, 6V, Battery, Trojan (4 required)
956745	312 AH, 6V, AGM Battery (4required)
056740	Phoenix 30 (on-board charger)
956740	235 AH, 6V, Battery, Crown (4 required)
956752 956200	260 AH, 6V, Battery, Trojan (4 required)
950200	200 AH, 6V, AGM Battery (4 required)
956740	Phoenix 33 (on-board charger) 235 AH, 6V, Battery, Crown (4 required)
956752	260 AH, 6V, Battery, Trojan (4 required)
956745	312 AH, 6V, AGM Battery (4 required)
	E Ride 26
956210	Battery, 12V, 210 AH, Crown (3 required)
957746-1	Charger, 36V, 25 Amp, 115V, 60Hz
956140	Battery, 12V, 140 AH AGM Battery
957746-2	Charger, 36V, 25 Amp for Maintenance Free Batteries
956748	AGM, 36V, 210 AH (3 required)
957727	Charger, 36V, 20 Amp, 115V, 60 HZ Automatic
	E Ride 30
956744	Battery, 6V, 325 AH , Crown (4 required)
957756	Charger, 24V, 30 Amp, 115V, 60Hz
050745	312 AH, 6V, AGM Battery
956745 957746-3	Charger, 36 V, 20 Amp, 115V, 60 HZ Automatic

### Automatic Scrubbers

### Wet Batteries & 115V Chargers

	KS25W (on-board charger)	
1177560	Battery, 12V, 12AH, Crown, replacement for KS25W	
	KS28 (on-board charger)	
99742700	Battery, 12V, AGM Battery (1 required)	( )>
	KS40R & KS47R	
956740	Battery, 6V, 235 AH, Crown ( 4 required)	
957731	Charger, 24V, 20 Amp, 115V, 60Hz	
	<u>M26036</u>	
956701	Battery, 12V, 165 AH, Crown, (3 required)	
957727	Charger, 36V, 20 Amp, 115V, 60Hz	
	<u>M26036TD</u>	
956210	Battery, 12V, 210 AH, Crown (3 required)	
957727	Charger, 36V, 20 Amp, 115V, 60Hz	
	<u>M28036TD</u>	
956744	Battery, 6V, 325 AH, Crown (6 required)	

### <u>170</u> 956712 Battery, 12V, 115 AH, Crown (2 required) 957722 Charger, 24V, 10 Amp, 115V, 60Hz <u>200</u> 956712 Battery, 12V, 115 AH, Crown (2 required) 956701 Battery, 12V, 155 AH, Crown (2 required) 957731 Charger, 24V, 20 Amp, 115V, 60Hz 200 X & 240X 956712 Battery, 12V, 115 AH, Crown (2 required) 956210 Battery, 12V, 210 AH, Crown (2 required) 957731 Charger, 24V, 20 Amp, 115V, 60Hz 260, ES260 & ES320 956720 Battery, 6V, 220 AH, Crown (4 required) 956740 Battery, 6V, 235 AH, Crown (4 required) 957731 Charger, 24V, 20 Amp, 115V, 60Hz 320 & 380 956720 Battery, 6V, 220 AH, Crown ( 6 required) 956740 Battery, 6V, 235 AH, Crown (6 required) 957727 Charger, 36V, 20 Amp, 115V, 60Hz 957740 Charger, 36V, 40 Amp, 115V, 60Hz ES2832 956740 Battery, 6V, 235 AH, Crown (6 required) 957727 Charger, 36V, 20 Amp, 115V, 60Hz SCV2426 956210 Battery, 12V, 210 AH, Crown (3 required) 957727 Charger, 36V, 20 Amp, 115V, 60Hz E Ride 28 & E Ride 32 956715 Battery, 6V, 395 AH, Crown ( 6 required) 957740 Charger, 36V, 40 Amp, 115V, 60Hz

### Sweepers



### General Description about Kleen Sweep<sup>®</sup> 27

Sweeping path 27"(67cm) Hopper capacity - 1.4 cu. ft.(.03m<sup>2</sup>) Cleans up to 31,000 sq. ft. per hour. Drive wheels 11"(28 cm)

### HM27R

Kleen Sweep<sup>™</sup> 27 (57 lbs./26 kg) Manual Push Sweeper Includes: 552180026 - Main Broom 923783- Side Broom



### General Description about KS25W Walk-Behind Carpet Sweeper

Cleaning Path 25" (63.5 cm)

<sup>7</sup> Hopper Capacity : 1.06 cu. ft.
<sup>7</sup> Main Broom: 16" (40.6 cm) Side Broom : 11" (28 cm)
<sup>7</sup> Battery Powered with an On-board Charger
<sup>7</sup> Dust Filter Efficiency : 99.97% @ 3 microns
<sup>7</sup> Excellent Performance on carpeted or hard surface areas
<sup>7</sup> Quiet Operation at 63 dB or less

QP in model number refers to "QUICK PACK" complete unit

### KS25WQP

115V, 50/60 Hz Includes:

1176990 - Polyester Main Broom

1176970 - Polypropylene Side Broom

1177560 - Battery, 12V, 12 AH, AGM Battery (4 required)

KS25W Battery Operated Walk-Behind Carpet Sweeper

	Kleen Sweep 25W Accessories and Brooms	
1177560	Battery, 12V, 12 AH, AGM Battery (4 required)	
1176990	Polvester Main Broom	

- **1176970** Polypropylene Side Broom
- 1176060 Plate Filter

### Sweepers



### General Description about KS28 Walk-Behind Carpet Sweeper

Cleaning Path 25" (63.5 cm) Hopper Capacity : 1.06 cu. ft. Main Broom: 16" (40.6 cm) Side Broom : 11" (28 cm) Battery Powered with an On-board Charger Dust Filter Efficiency : 99.97% @ 3 microns Excellent Performance on carpeted or hard surface areas Quiet Operation at 63 dB or less

### QP in model number refers to "QUICK PACK" complete unit

KS28BQP KS28 Battery Operated Walk-Behind Carpet/Hard Floor Sweeper Equipped with on-board charger 115V, 50/60 Hz *Includes:* 01272090 - Polyester Main Broom 01270920 - Polypropylene Side Broom 99742700- Battery, 12V, AGM Battery (1 required)

### Kleen Sweep 28 Accessories and Brooms

01270920	Side Broom
01272090	Main Broom
00911850	Panel Filter
99742700	Battery, 12V, AGM Battery (1 required)

### Sweepers



### General Description about Kleen Sweep<sup>®</sup> 40R & 47R

18" side broom and 28" main chevron-style broom standard
Sweeping path 40" (101.6 cm)
Hopper capacity 2.1 cu ft
Cleans from 45,208 sq. ft/hr. (4,200 m2/hr) to 77,500 sq. ft/hr (7,200 m2/hr) depending on quantity of side brooms
Drive wheel, non-marking, grooved

### QP in model number refers to "QUICK PACK" complete unit with Crown Batteries

### HM40BQP Kleen Sweep<sup>®</sup> 40R Rider Sweeper Includes:

957731 - Charger, 24V, 115V, 60Hz 956740 - Battery, 6V, 235 AH, Crown (4 required) 6510 - Main Broom Polyester (TAN) 6514 - Side Broom Polyester

# HM47BQP Kleen Sweep<sup>®</sup> 47R Rider Sweeper Includes: 957731 - Charger, 24V, 115V, 60Hz 956740 - Battery, 6V, 275 AH, Crown (4 required) 6510 - Main Broom Polyester (TAN) 6514 - Side Broom Polyester 6514 - Side Broom Polyester Kleen Sweep<sup>®</sup> 40R & 47R Accessories and Brooms Defense 900 - 90

956200	Battery, 6V, 200 AH AGM Battery (to be purchased as a separate option)	
957756-1	Charger, 24V, 30 Amp for Maintenance Free Batteries (to be purchased as a separate option)	
	Note: run time will decrease with Maintenance Free option	
6516	Tires solid (set of 3)	
6512	Solid Tire - non marking (set of 3)	
6510	Main Broom Polyester (TAN)	
6514	Side Broom Polyester	

<b>~</b> -	(A)	<u>General Description Gotchal</u> <sup>®</sup>	
0		<sup>"</sup> Portable spot cleaning machine and mini-extractor.	
	Terrare and	<sup>27</sup> Ideal for spot cleaning upholstery, stairs and hard-to-reach spotted areas.	$\langle \langle \rangle \rangle$
	~	1.12 hp, 2-stage vac motor with 50 psi pump	
Se		"Built-in transport wheels	$\langle \rangle \rangle$
B		<sup>27</sup> Includes a 4" (10cm) spotting tool with 8' (2.4m) hose assembly	
0	40000 00	Octobal <sup>®</sup> Destable Crest Demonst Machine	
U4	46200-00	Gotchal <sup>®</sup> - Portable Spot Removal Machine	
		(36 lbs/16 kg) 115V, 50/60 Hz Model	
		Optional:	
		450240 - Transport Cart	
C	46200-01	Gotchal <sup>®</sup> Complete System,	
•		(72 lbs/16kg) 115V, 50/60 Hz	
		Includes:	
		902163 - Gotcha! Extraction Shampoo, 1 gallon	
		450240 - Transport Cart	
-			
C	46500-00	Gotcha! <sup>®</sup> With Motorized Extraction Tool	
		(45 lbs/20 kg) 115V, 50/60 Hz Model	
X	5	Includes:	
	20	C46300-00 - ET-Tool, 115V, 50/60 Hz	
C	46500-01	Gotchal <sup>®</sup> Complete System with Motorized Extraction Tool	
		(81 lbs/37 kg) 115V, 50/60 Hz Model	
		Includes:	
		C46300-00 - ET-Tool 115V, 50/60 Hz	
		450240 - Transport Cart	
		902163 - Gotcha! Extraction Shampoo, 1 gallon	
C	46300-00	Motorized Extraction Tool, 115V, 50/60 Hz	
•		(9 lbs/4kg) Use with Minuteman products equipped with Minuteman power receptacle.	
		Includes:	
		4" (10cm) Tool, Carpet Brush, Hose Assembly & 15' (4.5cm) Cord	
		Optional:	
		450288 - Upholstery Brush	
		450286 - Extension Wand, 32" (81 cm)	
		450295 - Coupler to connect ET to Ambassador Series & X17	
		Tools & Accessories for Extractors	
4:	50250	Spotter Tool Complete (Hand Tool)	
90	02163	Gotcha! Extraction Shampoo, 1 Gallon	

Ca	rpet Care		
		General Description Ambassador Jr. <sup>®</sup> ″ Self-Contained Carpet Extractor, 14" (36cm) with 50 psi pump	
1		" Solution & Recovery Tanks 6 gal(22 ltr) with Removable Recovery Tank.	_((
		" 1 hp, 2 stage vac motor with 3 quick disconnect spray jets	
-			
	C45014-01	Ambassador <sup>®</sup> Jr. with 50 PSI Pump	
		(99 lbs/4 kg) 115V, 50/60 Hz	
•	C45514-01	Ambassador <sup>®</sup> Jr. with Motorized Extraction Tool	
X	6	(108 lbs/49 kg) 115V, 50/60 Hz	
46300-00		Includes: C46300-00 Motorized Extraction Tool,115V, 50/60 Hz	
		450295 - Coupler to connect ET to Ambassador Series	
		Optional:	
		740391 - 25' (7.6m) Extension Cord	
			$\rho^{\rm V}(0)^{\rm r}$
	6	General Description X17 Carpet Extractor <sup>"</sup> Self-Contained Carpet Extractor with a 50 psi pump	NND RICE
-	P	" Cleaning Path: 17" (43 cm)	LEVEL AND AUG INST
0	2	" Solution Tank: 9 Gal (34 L) Recovery Tank: 7.5 Gal (28.4 L)	
		" Brush Motor: 1/6 HP	
~ 69		" Vacuum Motor: 2 HP 3-Stage	APROVAL - CARIFE
		" Momentary and Continuous Spray Features • CRI CERTIFIED	
	X17115	X17 Carpet Extractor with 50 PSI Pump	7
		(130 lbs/59 kg) 115V, 50/60 Hz	
		Replacement:	
		173055 - Replacement Brush (1 required)	
	X17115CFS	X17 Carpet Extractor with 50 PSI Pump and Chemical Free Solution - <u>Av</u>	vailable Q2 2013
		(130 lbs/59 kg) 115V, 50/60 Hz Replacement:	
		173055 - Replacement Brush (1 required)	
	X17115HP	X17 Carpet Extractor with 100 PSI Pump	
		(130 lbs/59 kg) 115V, 50/60 Hz	
		Replacement:	
		173055 - Replacement Brush (1 required)	
	X17115HPCF	S X17 Carpet Extractor with 100 PSI Pump and Chemical Free Solution - A	Available Q2 2013
		(130 lbs/59 kg) 115V, 50/60 Hz Roplacement:	
		Replacement: 173055 - Replacement Brush (1 required)	
$\sim$		Tools and Accessories for X17 Extractor	
00	<b>S</b> C46300-00	Motorized Extraction Tool,115V, 50/60 Hz	
	450295	Coupler Required to Connect Motorized Extraction Tool (C46300-00) to X17	
	173055	Replacement Brush (1 required)	
	831019 828924	Pump Out Hose	
	828924 830750	Hose Assembly 15' Hose Assembly 25'	
	390070	Stair and Upholstery Tool	
	831255	Scrub Wand 14"	
	47000		

17603 Vac-Out Hose



### General Description Ambassador<sup>®</sup> 20

Cleaning path 20" (51 cm) <sup>°</sup> 4 quick disconnect spray jets Solution & recovery tanks 25 gal. (113 ltr) <sup>°</sup> 43" turning radius 100 PSI pump

### C8420-115 Ambassador<sup>®</sup> 20 Carpet Extractor

(297 lbs/135 kg) 115V, 50/60 Hz



830750

390070

831255

17603

### Tools and Accessories for Ambassador 20 Extractor

Motorized Extraction Tool,115V, 50/60 Hz Coupler Required to Connect Motorized Extraction Tool (C46300-00) to Ambassador 20 Pump Out Hose Hose Assembly 15' Hose Assembly 25' Stair and Upholstery Tool Scrub Wand 14" Vac-Out Hose



### General Description about X Ride 28 Rider Carpet Extractor

<sup>7</sup>28" (71 cm) Battery Powered Rider Carpet Extractor
<sup>9</sup>Solution Tank: 27 Gallon (102 L) Recovery Tank 27 Gallon (102 L)
<sup>7</sup>100 psi Solution Pump
<sup>6</sup>Brush Motor: (2) 36V 1 HP
<sup>7</sup>Vacuum Motor: (2) 36V 1 HP
<sup>7</sup>Cylindrical Scrubbing Cleans Both Sides of the Carpet Fiber
<sup>7</sup>Two Nozzle Modes: Interim and Restorative
<sup>7</sup>Off-Aisle Recovery Wand and 25' (7.6 m) of Hose Mounted On-Board
<sup>6</sup>Maintenance Free Maintenance-Free Battery Pack

### QP in model number refers to "QUICK PACK" complete units

XR28QP X Ride 28 Rider C Includes:

# X Ride 28 Rider Carpet Extractor- Quick Pack

956748- AGM Battery, 36V, 234AH (3 required) 957746-2 - Charger, 36V, 25 Amp, 115V, 60 HZ Automatic 283020 - 28" Cylindrical Brush (2 required) 121001 - Off Aisle Recovery Wand

### Accessories

956748	Maintenance Free Maintenance-Free Battery, 36V, 234 AH Battery
957746-2	Charger, 36V, 25 Amp, 115V, 60 HZ Automatic
283020	28" Cylindrical Brushes (2 required)

- 831253 Off-Aisle Recovery Wand
- UII-AISIE RECOVERY Wal



### General Description C-Box and H-Box Extractors " 12 gallon solution/recovery tanks

Available in 100 psi or 250 psi Standard with easy glide wand and 15' vacuum & solution hose Available with or without water heating system

C100QP	Cold Box Extractor with 100 PSI Pump	
H200QP	Hot Box Extractor with 200 PSI Pump	
H500QP	Hot Box Extractor with 500 PSI Pump	
121001 121000 121093 800020 121094	Replacement Parts Easy Glide Wand Combination Vac & Solution Hose 15' Combination Vac & Solution Hose 25' Coupler to Connect 2 Hoses Together Upholstery Tool	
121039	Filter Bag	



# General Description RapidAir®

Three speed blower, stackable design, 3 angle position (0°, 45° and 90°)
 1 HP
 Use to dry carpets, hard floors and inflating advertisement balloons.

C42000-01 RapidAir<sup>®</sup> Carpet Dryer, Three-Speed (36 lbs./16 kg) 115V, 60 Hz Model, Polyethylene

	Ca	



### General Description V10 Back Pack Vacuum

Top fill large capacity dust collection "3 stage filtration with optional 99.97% efficient HEPA filter Left or right hand interchangeable operation Light-weight, robust construction reduces fatigue Waist Pad switch for easy ON/OFF operation **CRI CERTIFIED** 



	1.3 gal. (5 ltr) Dry Only
	Includes:
13677002	Complete hose assembly (4ft)
13797001	Ez-Glide combination floor tool 11" (27.9 cm)
13820011	1 piece chrome plated steel wand (Two Pieces required and comes with initial unit)
13790001	Crevice tool
13657001	Filter Cloth Bag Assy 5L (standard)
13657006	Replacement Paper Bag 5/Pkt (Standard)
13657003	Standard filter

V10115P

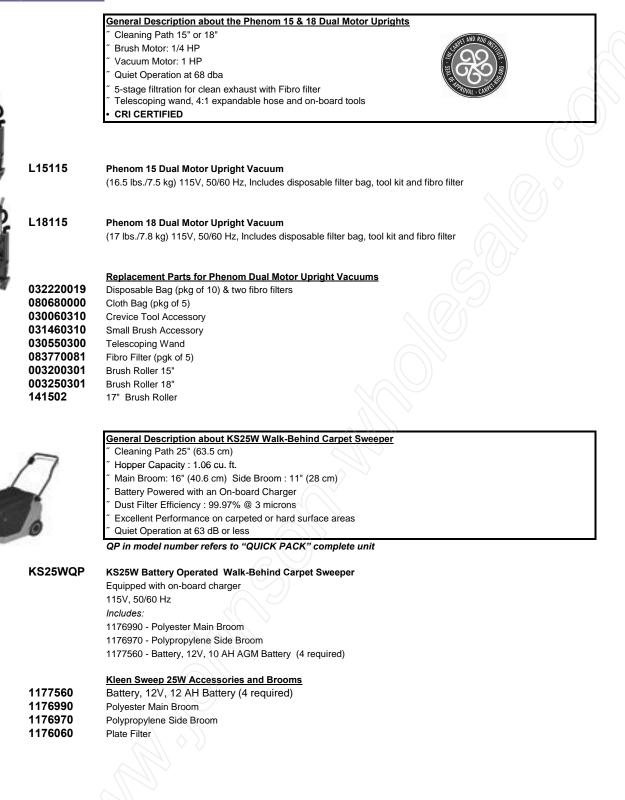
### V10115PP V10 Pro Plus HEPA Back Pack Vacuum

V10 Pro Back Pack Vacuum (9 lbs./4.1 kg) 115V, 50/60 Hz

	(9 lbs./4.1 kg) 115V, 50/60 Hz
	1.3 gal. (5 ltr) Dry Only
	Includes:
13677002	Complete hose assembly (4ft)
13797001	Ez-Glide combination floor tool 11" (27.9 cm)
13820011	1 piece chrome plated steel wand (Two Pieces required and comes with initial unit)
13790001	Crevice tool
13657007	Replacement Paper Bag 5/Pkt (Standard)
13657002	Filter Cloth Bag Assy 4L (For use with H.E.P.A. Filter)
13657004	H.E.P.A. Filter & Fastener Assy

(_	<u> </u>
6	

	Accessories and Options for V10
13657003	Standard filter
13677002	Complete hose assembly (4ft)
13797001	Ez-Glide combination floor tool 11" (27.9 cm)
13820011	1 piece chrome plated steel wand (Two Pieces required and comes with initial unit)
13790001	Crevice tool
829096	Turbo Brush - Floor Tool (11 inch)
13657001	Filter Cloth Bag Assy 5L (standard)
13657006	Replacement Paper Bag 5/Pkt (Standard)
13657004	H.E.P.A. Filter & Fastener Assy
13657002	Filter Cloth Bag Assy 4L (For use with H.E.P.A. Filter)
13657007	Replacement Paper Bag 5/Pkt (For use with H.E.P.A. Filter)





# General Description about KS28 Walk-Behind Carpet Sweeper

Cleaning Path 25" (63.5 cm) Hopper Capacity : 1.06 cu. ft. Main Broom: 16" (40.6 cm) Side Broom : 11" (28 cm) Battery Powered with an On-board Charger Dust Filter Efficiency : 99.97% @ 3 microns Excellent Performance on carpeted or hard surface areas Quiet Operation at 63 dB or less

### QP in model number refers to "QUICK PACK" complete unit

KS28BQP KS28 Battery Operated Walk-Behind Carpet/Hard Floor Sweeper Equipped with on-board charger 115V, 50/60 Hz *Includes:* 01272090 - Polyester Main Broom 01270920 - Polypropylene Side Broom 99742700- Battery, 12V, AGM Battery (1 required)

### Kleen Sweep 28 Accessories and Brooms

01270920	Side Broom
01272090	Main Broom
00911850	Panel Filter
99742700	Battery, 12V, AGM Battery (1 required)



### General Description MPV<sup>®</sup>-31 Wide Area Vacuum

Cleans up to 25,000 sq. ft.(2322m<sup>2</sup> per/hr)
 Dual 1.1 HP vac motors
 Debris bags: standard paper, optional cloth or both
 95% filtration efficiency to 5 microns
 Attached telescopic wand and on-board tools

### C27120-00 MPV<sup>®</sup>-31 Wide Area Carpet Vacuum

28"(71 cm) sweeping path

(100 lbs./45 kg) 115V, 50/60 Hz Includes: Disposable paper debris bag and on-board accessory tools: dust brush, crevice tool and combination hard floor/carpet tool.

270183 - One Disposable Paper Debris Bag

Optional:270182Cloth Bag270183PKGDisposable Paper Debris Bag (10 per package)270220PKGH.E.P.A. Bag (5)



### General Description 747/724 Wide Area Vacuum Series

<sup>x</sup> The 747 has a 29-1/2"(75 cm) sweeping path, while the 724 has a 24" (61cm) sweeping path
<sup>x</sup> Cleans up to 25,000 sq. ft.(2322m<sup>2</sup> per/hr)
<sup>x</sup> Powerful vacuum moves more than 200 cu. ft.(6 m<sup>3</sup>) of air per minute.
<sup>x</sup> Needle felt filter bag provides more powerful suction.
<sup>x</sup> 95% filtration efficiency to 5 microns.
<sup>x</sup> Available in Battery Operated or Electric Models.

### Electric Model

MC827969 747 Electric Wide Area Carpet Vacuum (190 lbs./86 kg) 115V, 50/60 Hz

### **Battery Models**

### QP in model number refers to "Quick Pack" complete units MC827854QP 747 Battery Operated Wide Area Carpet Vacuum Includes: 956721 - Battery, 12V, 85 AH (2 required) 957722 - Charger, 24V, 10 Amp, 115V, 50/60 Hz Automatic 831641 Cloth Bag MC827854 747 Battery Operated Wide Area Carpet Vacuum (190 lbs./86 kg) Does not include batteries or charger. Accessories and Options: 956721 Battery, 12V, 85 AH (2 required) 957722 Charger, 24V, 10 Amp, 115V, 50/60 Hz Automatic 956075 Battery, 12V, 75 AH, AGM Battery (to be purchased as a separate option)(2 required) 241500 Charger, 24V, 15 Amp for Maintenance Free Batteries (to be purchased as a separate option) Note: run time will decrease with Maintenance Free option 831641 Cloth Bag 829277 Paper Insert Bag (sold individually) 827892 Nylon Tynex Brush Assembly, Electric

- 827893 Nylon Tynex Brush Core Std. Electric 747
- 830721 Static-Free Brush Assembly Std. Battery 747
- 828927 Static-Free Brush Core 747



### General Description about New Style Front Runner Machines "Single and dual speed models available in 20"

Dual safety interlocks Triple planetary gears in 17" and 20" Ergonomically designed handles Infinite adjustable handle PAD DRIVER INCLUDED ON 17" AND 20" ONLY Standard 1-1/2 hp in 17" and 20"

### FR17115-11 FR-17

(88 lbs./40 kg) 17" (43 cm), 1 1/2 HP 115V, 60 Hz, 175 RPM Triple planetary gear *Includes:* 170024-M - Pad Driver

### FR20115-11 FR-20

(90 lbs./41 kg) 20" (51 cm), 1 1/2 HP, 115V, 60 Hz, 175RPM Triple planetary gear *Includes:* 200018-M - Pad Driver

### FR20115-2S FR-20

20" (51 cm), 1 1/2 HP, 2-Speed, 115V, 60 Hz, 175 RPM-300 RPM Triple planetary gear *Includes:* 200018 -M - Pad Driver

### FR20115-2SCA FR-20

190400

20" (51 cm), 1 1/2 HP, 2-Speed, 115V, 60 Hz, 175 RPM-300 RPM Triple planetary gear *Includes:* 190620- Pad Driver

### Accessories for Floor Machines

4 Gal. Universal Solution Tank includes mounting clamps



### General Description about Front Runner 1500 Burnisher

Rear wheels 5" (13 cm) allows easy transporting up and down stairs Pad diameter 20" (51 cm), 1500 RPM, 1 1/2 HP, 115V, and 14-3 Cable 50' (4.5m) Cast aluminum housing is built tough for years of service Carbon brush indicator light alerts the operator when carbon brushes need servicing

M20130-00

### Front Runner 1500 Burnisher (108 lbs/49 kg) 115V, 50/60 Hz

*Includes:* 750076 - Pad Driver

### General Description about 2400 Series

Cast aluminum pad housing 2400 RPM Patented center spring loaded ball bearing caster and Multi-Flex® pad driver assembly allows machine to follow floor contours and provides a uniform shine Available with PAMS<sup>®</sup> - dust control option for critically clean environments



### Minuteman 2400 RPM Burnisher w/PAMS®

(102 lbs/46 kg) 20" (51 cm), 115V, 50/60 Hz, 1 1/2 HP *Includes:* 833900 - Pad Driver

762403

Options for 2400 Burnisher w/PAMS® PAMS<sup>®</sup> Filter, 9" (23 cm) - 5 per pkg



### General Description about Lumina 20 Burnisher

Up to 2000 RPM pad speed, 20" (51 cm), 2.5 HP, 66 Frame, 36V

Standard with PAMS dust control system, including Multi Flex pad driver.

Foot pedal mechanism raises & lowers the front pad driver off the floor making pad replacement & inspection easy. Easy to read control panel with one button operation.

M26036QP	Lumina 20 Battery Burnisher w/PAMS®
	(916 lbs./415 kg)
	Includes:
	956701 - Battery, 155 AH (3 required)
	957727 - Charger, 36V, 20 Amp, 115V
M26036CE	Lumina 20 Burnisher Base Unit w/PAMS <sup>®</sup>
	(638 lbs/289 kg) Price does not include batteries and charger

### M26036TDQP Lumina 20 Traction Drive Battery Burnisher w/PAMS® Includes: 956210 - Battery, 12V, 210 AH (3 required)

957727 - Charger, 36V, 20 Amp, 115V

# Optional for Lumina Burnisher

370202PKG
370320PKG
370320PKG
956135
362900
Disposable Paper Bag, Pkg of 10
Disposable H.E.P.A. Paper Filter Bag, Pkg of 5
Battery, 12V, 135 AH AGM Battery (to be purchased as a separate option)(3 required)
Charger, 36V, 15 Amp for Maintenance Free Batteries (to be purchased as a separate option)
Note: run time will decrease with Maintenance Free option



### General Description about Mirage<sup>®</sup> Propane Burnisher Series

28"(71cm) pad size Pad Speed: 1700 rpm. Engine Speed: 3600 rpm Equipped with Hour Meter, Oil Filter, Battery & Electric Start and Tamper Resistant Fuel System. EPA & CARB Certified. Catalytic mufflers for low emissions.

### M220028K17A Mirage Kawasaki Air-Cooled 17 hp V-Twin Engine

(321 lbs/146 kg) 28"(71cm), 1700 rpm. Includes: 220118 - Propane Tank, Steel 271096 - Pad Driver

Pad Holders and Brushes

00024	Perma Crip Pad Driver Holds pade for 175rpm floor machine	
	22" Floor Machine	
190517	Shampoo Brush	
200018	Perma Grip Pad Driver - Holds pads for 175rpm floor machine (Old Style)	
200015	Poly-Nylogrit - Used for scrubbing and stripping	
200008	Shower-Feed Nylon Brush - Used for general purpose light scrubbing	
200010	Bassine Woodback - Used for general purpose. Must be soaked in water	
200011	Union Mix Woodback - Brush used for general purpose	
190620	Pad Driver for 2-Speed Floor Machine- Holds pad for 175/300rpm floor machine	
200020	Pad Driver for 300 RPM - Holds pads for 300rpm machine	
200018-M	Perma Grip Pad Driver - Holds pads for 175rpm floor machine	
	20" Floor Machine	
808391	Poly-Nylogrit - Used for scrubbing and stripping	
190717	Shower-Feed Nylon Brush - Used for general purpose light scrubbing	
309031	Perma Grip Pad Driver - Holds pads for 175rpm floor machine	
	19" Floor Machine	
190515	Shampoo Brush	
170015	Poly-Nylogrit - Used for scrubbing and stripping	
170017	Shower-Feed Nylon Brush - Used for general purpose light scrubbing	
170010	Union Mix Woodback - Brush used for general purpose	
190617	Pad Driver for 2-Speed Floor Machine- Holds pad for 175/300rpm floor machine	
170024-M	Perma Grip Pad Driver - Holds pads for 175rpm floor machine	
	17" Floor Machine	
150005	Shower-reed region brush - Osed for general purpose light scrubbling	
130063	Shower-Feed Nylon Brush - Used for general purpose light scrubbing	
130062	Union Mix Woodback - Brush used for general purpose	
30061	13" Floor Machine Perma Grip Pad Driver - Holds pads for 175rpm floor machine	

809034 F

Perma Grip Pad Driver - Holds pads for 175rpm floor machine

All pad holders require pads. Minuteman does not provide pads. Refer to the chart below to match the color of the pad to the desired performance.

Pad Color Used For:

Synthetic Neutral - Polishing; optimum performance when used on a burnisher of 2000 rpm's or greater.
Black - Stripping and thorough scrubbing; the most aggressive of pads.
Green - Scrubbing and general cleaning on a conventional floor machine.
Tan - Polishing or spray-buffing; for use with burnisher - not to exceed 1500 rpm's.
White - Polishing, most appropriate with a conventional floor machine up to 300 rpm's.
Red - Spray buffing; used only with a floor machine up to 1000 rpm's.
Blue - Scrubbing and general cleaning on a conventional floor machine.

		General Description about 290 Vacuum Series
		<sup>#</sup> Available in 6 gal. (22 liter), 15 gal. (57 liter) and 20 gal.(76 liter) sizes.
		<sup>77</sup> Acoustically designed to minimize noise.
		"Available with single motor 95 CFM (2.7m3/min.) or twin motor 190 CFM (5.3m3/min.) lid assemblies.
		<sup>*</sup> Embossed polyester filter bags are 95% efficient at .1 micron, providing 50% more filtration area than standard bags.
		" Powerful Ametek® Lamb motors provide outstanding performance.
	C29685-06	Minuteman 290-6, 6 gallon (22 liter)
0		(31 lbs./14 kg) 115V, 50/60 Hz, Polyethylene, Wet/Dry
Adapter		Includes:
and		490024-1 - #20E Wet/Dry Tool Kit 1 1/2" (4 cm)
0 0		296115 - Lid Assembly,115V, 50/60 Hz
		805041 - Cloth Filter
		296000 - Tank Assembly
		Optional: 760244 - Molded Bag Ring
		700244 - Molded Bag King
	C29685-01	Minuteman 290-6, 6 gallon (22 liter)
		(33 lbs./15 kg) 115V, 50/60 Hz, Stainless Steel, Wet/Dry
		Includes:
6		490024-1 - #20E Wet/Dry Tool Kit 1 1/2" (4 cm)
		296115 - Lid Assembly, 115V, 50/60 Hz
and the second s		805041 - Cloth Filter
		290006 - Tank Assembly
		Optional:
		760244 - Molded Bag Ring
	C29085-05	Minuteman 290-15, Single Motor, 15 Gallon (57 liter)
	010000 00	(67 lbs./30 kg) 115V, 50/60 Hz, Polyethylene, Wet/Dry
		Includes:
1 -		490024-1 - #20E Wet/Dry Tool Kit 1 1/2" (4 cm)
0		290085 - Lid Assembly, 115V, 50/60 Hz
		805058 - Cloth Filter
		290040 - Tank Assembly
		Optional:
		470300 - Wide Area Squeegee, 27" (70 cm)
		470600 - Super Wide Area Squeegee, 33" (85 cm)
	C29085-05A	Minuteman 200 45 Single Motor 15 Collon (57 liter) ASSEMBLED
	C29003-0JA	Minuteman 290-15, Single Motor, 15 Gallon (57 liter) ASSEMBLED (67 lbs./30 kg) 115V, 50/60 Hz, Polyethylene, Wet/Dry
		Includes:
		490024-1 - #20E Wet/Dry Tool Kit 1 1/2" (4 cm)
		290085 - Lid Assembly, 115V, 50/60 Hz
		805058 - Cloth Filter
		290040-2 - Tank Assembly
		Optional:
		470300 - Wide Area Squeegee, 27" (70 cm)
		470600 - Super Wide Area Squeegee, 33" (85 cm)
		Unit Comes Assembled
	C20045 11/	
	C29015-JK	Minuteman 290-15, Single Motor, 15 Gallon (57 liter)
		(67 lbs./30 kg) 115V, 50/60 Hz, Polyethylene, Wet/Dry
		Includes:
		490024-1 - #20E Wet/Dry Tool Kit 1 1/2" (4 cm)
		290085 - Lid Assembly, 115V, 50/60 Hz 805058 - Cloth Filter
		290040 - Tank Assembly
		470300 - Wide Area Squeegee, 27" (70 cm)
		Unit Comes Fully Assembled with Wide Area Squeegee

	C29285-05	Minuteman 290-15, Twin Motor, 15 gallon (57 liter)
		(72 lbs./33 kg) 115V, 50/60 Hz, Polyethylene, Wet/Dry
		Includes:
		490024-1 - #20E Wet/Dry Tool Kit 1 1/2" (4 cm)
		290285 - Lid Assembly, 115V, 50/60 Hz
		805058 - Cloth Filter
		290040 - Tank Assembly
		Optional:
		470300 - Wide Area Squeegee, 27" (70 cm)
		470600 - Super Wide Area Squeegee, 33" (85 cm)
	000000 07	Ministering 200,00 Turin Meters Tin XII Down 20 melling ( 70 liter)
	C29020-07	Minuteman 290-20 Twin Motor, Tip `N Pour, 20 gallon ( 76 liter)
		(83 lbs/38 kg) 115V, 50/60 Hz, Polyethylene, Wet/Dry
		Includes:
		490024-1 - #20E Wet/Dry Tool Kit 1 1/2" (4 cm)
		290285 - Lid Assembly, 115V, 50/60 Hz
		805058 - Cloth Filter
		390081-01 - Tank Assembly
		Optional:
		470100 - Wide Area Squeegee, 27" (70 cm)
		<u>WIDE AREA SQUEEGEES</u>
	470300	Wide Area Squeegee Assembly - 27" (70 cm), mounted to the caster assembly.
		Used on 15 gal. (57 liter) Tanks. 11-145 - Replacement Squeegee
	470000	Wide Area Squeegee Assembly - 27 1/2" (70 cm), mounted to the wheel axle.
		Used on 20 Gal. (76 liter) Tanks.
		Not available for use with Tip `N Pour Models. 11-145 - Replacement Squeegee
	470600	Super Wide Area Squeegee Assembly -33" (85 cm) 15 gal. (57 liter) Tanks, mounted to
		the caster assembly, Used on15 gal. (57 liter) Tanks. 210065 - Replacement Squeegee
( da'	470033	Super Wide Area Squeegee Assembly - 33" (85 cm), mounted to the wheel axle
		Used on 20 Gal. (76 liter) Tanks.
		Not available for use with Tip `N Pour Models. 210065 - Replacement Squeegee
	470100	Tip `N Pour Squeegee Assembly,-27" (70 cm), mounted to the front base of vacuum.
and and a		Used on 20 gal (76 liter) Tip `N Pour Models only. 11-145 - Replacement Squeegee
		Tool Kits for 290 Series Vacuums
	490024-1	#20E Tool Kit- used on 4 & 6 gallon Vacuums (plastic intake) as well as 15& 20 gallon Vacuums
	400024 1	1 1/2" (4 cm), Wet/Dry, High Impact Plastic
150		800317 - Crush Proof Hose 1 1/2" x 10' (4 cm x 3m)
		290000 - Wand (Operator's Handle) 1 1/2" (4 cm),
		800035 - Crevice Tool 12" (30 cm)
		800083 - Round Dust Brush 3" (8 cm)
		800124 - Upholstery Tool 5" (13 cm)
		800605 - Squeegee Floor Tool Assembly 14" (36 cm)
		829561 - Combination Floor Tool 11" (28cm)
		Optional:
		807237 - Carpet/Floor Tool 16" (27 cm)
		800603 - Brush Tool 14" (35 cm)
Contract of Contract		
	760234	Lint Trap and Filter Bag
		Used on 15 & 20 gal. assemblies to keep motor free of lint and fibers during vacuuming of moist rugs after shampooing.
		Accessories for 290 Series
	833316	Drain Plug, 15/20 Gal. ( 57/79 liter) Only
	831801	Receptacle with clip (Installation charge
	761177PKG	6 Gal. (15/22 liter) Paper Filter Protection Bags (10)
	384003PKG	6 Gal. (15/22 liter) Paper Filter Collection Bag (10)
	805038PKG	15-20 Gal. (57/76 liter) Paper Filter Protector Bags (12)
	760598PKG	15-20 Gal.(57/79 liter) Paper Filter Collection Bag (10) for use with optional down tube #390016
	390016	Down tube for fine dust collection used w/paper bags (Requires 2 each #712537
		Stainless Steel Screws) Used for 15 and 20 gal. (57/79 liter) tanks only.
	760244	Wet Ring. Wet Pick up only. 6 gal (15/22 liter)
	832032	Mesh Tool Bag for convenient storage of hose and tool attachments

### General Description about 390 Vacuum Series

Exclusive perforated, polyethylene filter protects motor and float shut-off from lint and debris.

Embossed polyester filter bags are 95% efficient at .1 micron, providing 50% more filtration than standard bags. Pump-out Vacuums are available in 15 and 20 gallon polyethylene tanks

Wide range of tools and attachments available for special cleaning applications.

390 Series does not come standard with tool kit. Tool Kit is optional.



### C39105-01 Minuteman 390-15-105, 15 gallon (57 liter)

(64 lbs./29 kg) 115V, 50/60 Hz, Stainless Steel, Wet/Dry, 105" water lift Includes: 390105 -Lid Assembly, 115V, 50/60 Hz 805058 -Cloth Filter 750382-3 -Tank Assembly

### Accessories for the 15 gallon Vacuums

See Tools and Attachments section for details Cloth Filter 805038PKG Paper Filter Protector Bags (12) #20E Tool Kit 760598PKG Paper Filter Collection Bag (10) for use with optional down tube #390016 Down tube for fine dust collection. Used with paper collection bags. (Requires 2 each #712537 Stainless Steel Screws) Used for 15 and 20 gal. (57/79 liter) tanks only.

Minuteman 390-55-105, 55 gallon (208 liter)

### C39055-03

805058

490024-1

390016

(127 lbs./58kg) 115V, 50/60 Hz, Painted, Wet/Dry, 105" Water lift, 1.5 HP Includes:

### 390105 - Lid Assembly, 115V, 50/60 Hz 805058 - Cloth Filter

C80601-80 - Adapter Assembly 55 Gal. (208 liter) 900048 - Dolly Assembly 900047 - Dump Valve 900015PTD - Tank Assembly

### OPTIONAL TOOL KITS: See Tools & Attachments Section for other Options.

490024-1

### 20E Tool Kit - Wet/Dry, high impact plastic.

Includes: 800317 - 1 1/2" x 10' Crush Proof Hose, for vacuums with aluminum swivel intake 290000 - Wand 1 1/2" x 10' (4cm x 3m) 800035 - 12" (30cm) Crevice Tool 800083 - 3" (8cm) Round Dust Brush 829561 - 11"(28cm) Floor Tool 800124 - 5" (13cm) Hand Tool 800605 - 14" (36cm) Squeegee Tool

### **Optional Accessories for 390 Series** ....

470400	Wide Area Squeegee for Pump Out Vac only, 27" (70 cm)
	11-145 - Replacement Squeegee fits 15 & 20 gal. units
470200	Wide Area Squeegee, 15 Gal. Painted and Stainless Steel Tanks, 27" (70 cm)
	11-145 - Replacement Squeegee
832032	Mesh Tool Bag for convenient storage of hose and tool attachments
805038PKG	Paper Filter Protector (10)
760598PKG	Paper Filter Collection Bag (10) for use with optional down tube #390016
390016	Down tube for fine dust collection. Used with paper collection bags. (Requires 2 each #712537
	Stainless Steel Screws) Used for 15 and 20 gal. (57/79 liter) tanks only.
805061	Cloth Totratox Bag Assombly, For use with fine dust 15/20 gol ( 57/76 liter)

805061 Cloth Tetratex Bag Assembly. For use with fine dust 15/20 gal (57/76 liter)

### Specialty Vacuums



### General Description TRS 14

14 Gallon Solution and Recovery tanks 400 PSI Pump fully variable Fully adjustable on board chemical metering 25' vacuum, solution and blower hose Scrub and Vacuum tool attaches to telescopic wand

### TRS14115QP Minuteman TRS Vacuum

(99 lbs/45kg) 115V, 50/60 Hz Includes: 121091 - 25' X 1-1/2" Blower Hose 121193 - 25' Vac and Solution hose 121097 - Auto Meter Chemical Feed System 121099 - Spray gun 121082 - Faucet Fill Hose 121089 - 1-1/2" Curved Telescopic Wand 121090 - 4" Scrub and Vacuum Tool 121101 - Blower Attachment

### **Options**

121001 Easy Glide Wand 121094 Upholstery Tool

# Johnson Wholesale 1 (828) 283 1999





ODOR CONTROL ISSUES



